

## **Air Traffic Summary** July 2014

	Passenger Activity (in Millions)										
			Curre	ent Mor	nth	Yea	ar-to-Da	ate	Last 12 Months		
		DCA	IAD	System	DCA	IAD	System	DCA	IAD	System	
Total	P	assengers	1.8	2.0	3.8	12.0	12.4	24.4	20.3	21.6	41.9
Ĕ	% Change		(1.9%)	(2.5%)	(2.2%)	(0.6%)	(2.8%)	(1.7%)	(0.6%)	(1.9%)	(1.3%)
cial	ы	Passengers	1.8	1.3	3.0	11.7	8.2	19.9	19.9	14.3	34.3
mercia	ă	% Change	(2.0%)	(6.1%)	(3.8%)	(0.5%)	(5.3%)	(2.6%)	(0.5%)	(4.3%)	(2.2%)
	Int'l	Passengers	< 0.1	0.8	0.8	0.2	4.2	4.4	0.4	7.1	7.5
Com	2	% Change	3.1%	4.2%	4.1%	(2.9%)	2.8%	2.5%	(5.3%)	3.5%	3.0%

Note: System totals may not sum due to rounding.

U.S. industry average passenger enplanements as reported by Airlines for America (A4A):

Enplanements	<b>Current Month</b>	Year-to-Date
System	3.7%	2.3%
Domestic	3.9%	2.0%
International	2.7%	3.9%

#### **Ronald Reagan Washington National Airport**

• Domestic commercial passenger activity decreased 2.0% in July 2014. Significant activity by carrier follows:

Airline	Comments
American + US Airways	<ul> <li>9.0% decrease in passenger activity</li> <li>Increased service to Boston in March 2014 and Hartford, Los Angeles, and St. Louis in June 2014</li> </ul>
	<ul> <li>Reduced service to Buffalo, Norfolk, and Pittsburgh in January 2014, Albany, Charleston (WV), Des Moines, Manchester (NH), Memphis, Nashville, and Raleigh in June 2014, and Burlington and Detroit in July 2014</li> <li>Discontinued service to Augusta (GA), Fayetteville, Fort Myers, Fort Walton</li> </ul>
	Beach, Jacksonville (NC), Little Rock, Omaha, Savannah, and San Diego in June 2014 and Islip, Minneapolis, Myrtle Beach, Pensacola, Tallahassee, and Wilmington (NC) in July 2014 in accordance with the planned route divestitures as a result of the merger
Delta	7.7% increase in passenger traffic
	<ul> <li>New service to Madison and Omaha in March 2014</li> </ul>
	<ul> <li>Increased service to New York La Guardia in October 2013 and Minneapolis in April 2014</li> </ul>
	Reduced service to Atlanta in September 2013 and Memphis in January 2014
JetBlue	25.9% increase in passenger activity
	<ul> <li>New service to Charleston (SC), and Hartford</li> </ul>
	<ul> <li>Increased service to Tampa in July 2014</li> </ul>
Southwest	26.8% increase in passenger activity
	<ul> <li>New service to Houston Hobby in August 2013 and Kansas City in March 2014</li> <li>Discontinued service to Orlando in September 2013</li> </ul>

Transborder passenger traffic increased 3.1% as a result of new service to Nassau by JetBlue that began in . June 2014. American + US Airways discontinued service to Montreal and Halifax and reduced service to Nassau as a result of the planned route divestitures related to the merger.

The combined American + US Airways, including its regional affiliates, had the largest commercial • passenger market share with 55.2%, a decrease compared to 59.8% in July 2013.

#### Washington Dulles International Airport

#### **Domestic Passenger Activity**

• Domestic commercial passenger activity declined 6.1% in July 2014. Significant activity by carrier follows:

Airline	Comments
United	<ul> <li>5.6% decrease in passenger activity</li> </ul>
	<ul> <li>Discontinued service to Salt Lake City in December 2013, Albuquerque in April 2014, Ft. Lauderdale in May 2014, and Binghamton, Miami, and San Juan (PR) in June 2014</li> </ul>
	<ul> <li>Added Clarksburg and Saint Thomas (VI) as destinations in June 2014</li> </ul>
Delta	12.3% decrease in passenger activity
	<ul> <li>Discontinued service to New York La Guardia in January 2014 and reduced service to Atlanta in September 2013 and Minneapolis in January 2014</li> </ul>

#### International Passenger Activity

• July 2014 international commercial passenger traffic increased 4.2%. Significant activity by carrier follows:

Comments
2.0% increase in passenger activity
Discontinued service to San Salvador in April 2014, reduced service to Kuwait in
October 2013, and London and Montreal in November 2013
Increased service to Cancun, Guatemala City, and San Jose (Costa Rica) in March
2014, and Aruba, Montego Bay, Punta Cana, and Vancouver in June 2014
<ul> <li>Began service to Madrid and Nassau in June 2014</li> </ul>
New service to Beijing began in June 2014
27.3% increase in passenger activity
<ul> <li>Increased service to San Salvador in December 2013</li> </ul>
38.3% increase in passenger activity due to aircraft upgauging

• United Airlines, including its regional affiliates, had the largest commercial passenger market share of 64.1%, a decrease compared to 64.9% in July 2013.

#### Cargo Activity

- For the month of July, total cargo increased 17.2% from 2013. Domestic cargo increased 12.6% mainly due to increases on FedEx (12.6%), United (10.2%) and UPS (28.0%). FedEx activity at BWI declined 6.2%.
- International cargo increased 19.7% due to increases on United (30.6%), Korean Air (118.2%), and All Nippon (21.7%), as well as Air China, which began operations in June 2014.

#### **Baltimore-Washington International Airport**

- Current month commercial passenger activity vs. July 2013 decreased 0.2%.
- BWI passenger activity outpaced activity at Dulles by 131.4k commercial passengers (6.5%) and National by 360.6k passengers (20.0%). International passenger volume decreased 10.0% to 82.6k compared to 91.8k in July 2013.
- Southwest had the largest passenger market share with 70.7%, a decrease from 70.9% in July 2013.
- Cargo activity totaled 9.0k metric tonnes, a 0.3% decrease from a year earlier.

## Ronald Reagan Washington National Airport

#### SH&E Air Traffic Schedule Activity July 2014 vs. July 2013

July 2014:	Departures	Airlines*	Unduplicated Cities
Domestic Passenger service (daily) information -			
Mainline Regional Domestic Total	181 <u>213</u> 394	9 <u>9</u> 18	  75
Transborder/International Passenger service (weekly) information	n -		
Mainline Regional Transborder/International Total	16 <u>73</u> 89	2 <u>3</u> 5	  5

July 2013:	Departures	Airlines*	Unduplicated Cities
Domestic Passenger service (daily) information	-		
Mainline	189	9	
Regional	<u>233</u>	<u>8</u> 17	
Domestic Total	422	17	86
Transborder/International Passenger service (weekly) informatio	n -		
Mainline	37	2	
Regional	65	<u>3</u>	
Transborder/International Total	102	<u>3</u> 5	6

\* The following airlines are counted as one airline:

Southwest and AirTran American and US Airways Regional carriers flying for multiple mainline carriers

### Washington Dulles International Airport

#### SH&E Air Traffic Schedule Activity July 2014 vs. July 2013

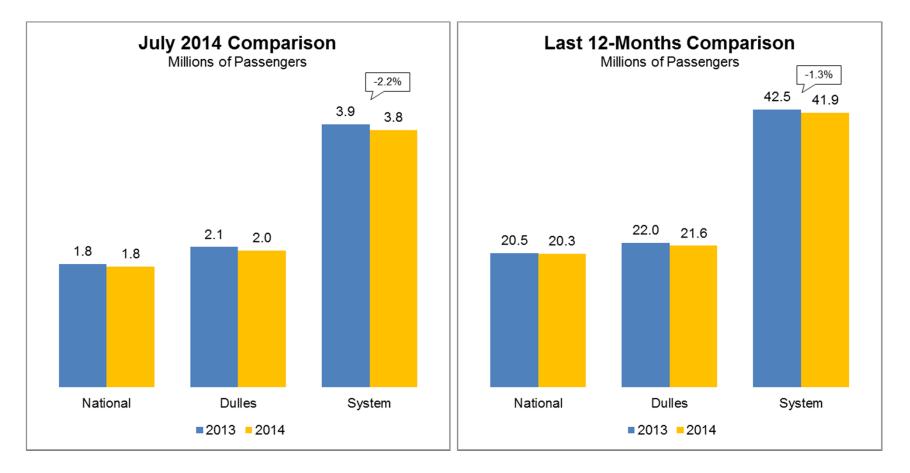
July 2014:	Departures	Airlines*	Unduplicated Cities
Domestic Passenger service (daily) information			
Mainline Regional Domestic Total	115 <u>179</u> 294	8 <u>11</u> 19	  79
Transborder/International Passenger service (weekly) informatic	on -		
Mainline Regional Transborder/International Total	416 <u>91</u> 507	25 <u>4</u> 29	  48

July 2013:	Departures	Airlines	Unduplicated Cities
Domestic Passenger service (daily) informatio	n -		
Mainline	128	8	
Regional	<u>199</u>	<u>12</u> 20	
Domestic Total	327	20	83
Transborder/International Passenger service (weekly) informat	tion -		
Mainline	399	24	
Regional	95	3	
Transborder/International Total	494	$\frac{3}{27}$	46

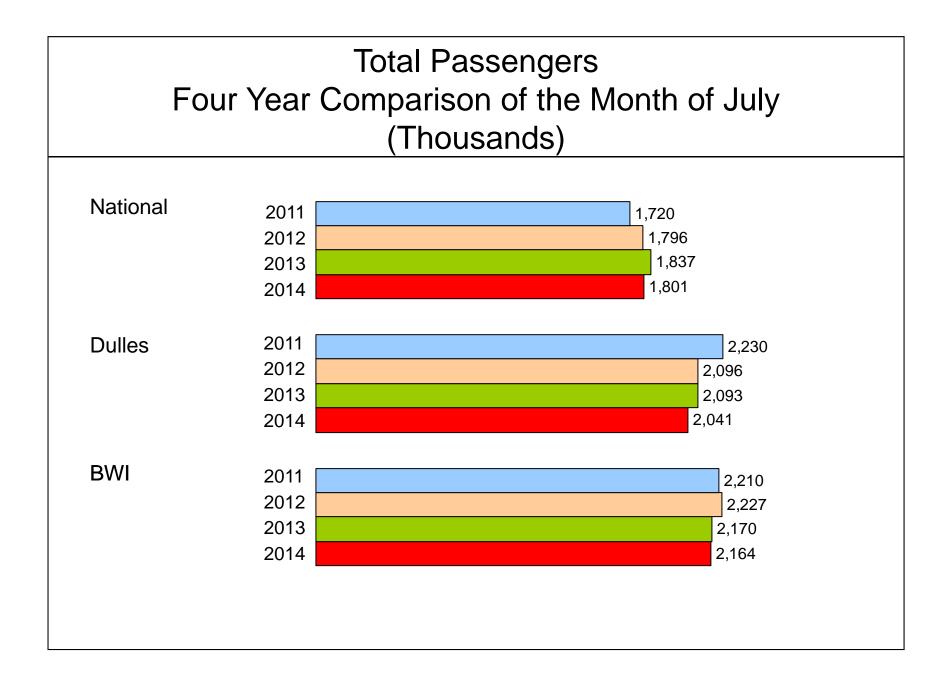
\* The following airlines are counted as one airline:

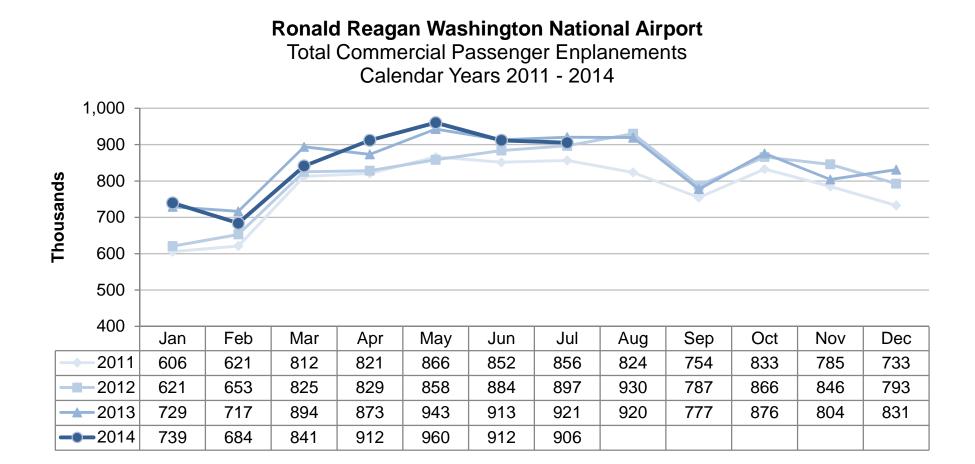
Pacific Wings and Sun Air International Regional carriers flying for multiple mainline carriers

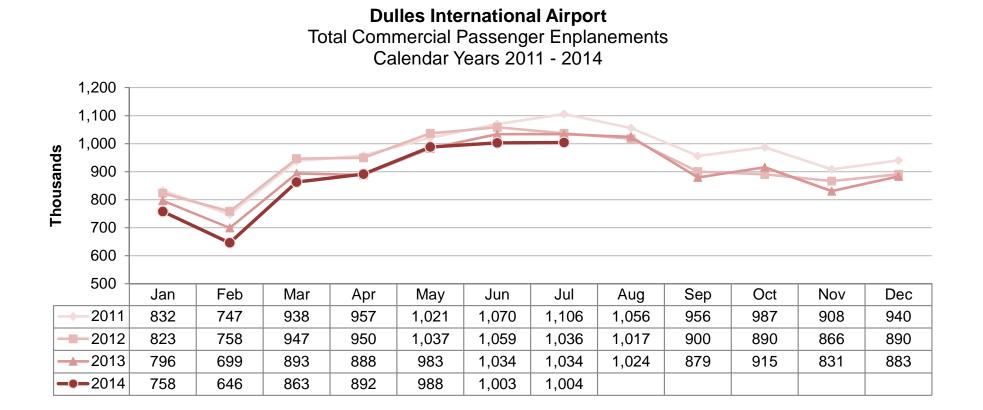
# Passenger Trends



\* System totals may not sum due to rounding.







#### Commercial Passenger Market Share and Percent Change of Top Airlines in the Washington and Baltimore Region

July	July 2013					
Top Airlines*	Percent Change	Passengers	Market Share	Top Airlines*	Passengers	Market Share
1. American + US Airways	-9.4%	994,026	55.2%	1. American + US Airways	1,097,583	59.8%
2. Delta	7.7%	283,678	15.8%	2. Delta	263,360	14.4%
3. United	-1.5%	159,039	8.8%	3. United	161,448	8.8%
4. JetBlue	30.3%	141,160	7.8%	4. JetBlue	108,314	5.9%
4. JetBlue 5. Southwest + Airtran 6. Alaska 7. Frontier	26.8%	116,112	6.5%	<ol><li>Southwest + Airtran</li></ol>	91,542	5.0%
6. Alaska	4.1%	38,200	2.1%	6. Frontier	45,382	2.5%
7. Frontier	-38.9%	27,728	1.5%	7. Alaska	36,707	2.0%
8. Air Canada	13.1%	21,589	1.2%	8. Air Canada	19,088	1.0%
9. Sun Country	81.6%	10,611	0.6%	9. Sun Country	5,843	0.3%
10. Virgin America	30.6%	7,626	0.4%	10. Virgin America	5,840	0.3%
Total Commercial Passengers	-1.9%	1,799,769	100.0%	Total Commercial Passengers	1,835,107	100.0%
	Percent					Market
Top Airlines*	Change	Passengers	Market Share	Top Airlines*	Passengers	Share
1. United	-3.7%	1,301,161	64.1%	1. United	1,351,739	64.9%
2. American + US Airways	-3.7%	100,102	4.9%	2. American + US Airways	103,955	5.0%
3. Delta	-12.3%	76,033	3.7%	3. Delta	86,715	4.2%
4. Southwest	-7.1%	52,408	2.6%	4. Southwest	56,438	2.7%
5 Lufthansa	-3.9%	44,830	2.2%	5. Lufthansa	46,657	2.2%
6. Air France 7. Virgin America	-2.1%	41,849	2.2%	6. JetBlue	45,702	2.2%
7. Virgin America	4.5%	38,867	1.9%	7. Air France	42,752	2.2%
8. British Airways	0.6%	38,322	1.9%	8. British Airways	38,093	1.8%
9. JetBlue	-19.2%	36,937	1.8%	9. Virgin America	37,178	1.8%
10. TACA	27.3%	25,075	1.2%	10. TACA	19,691	0.9%
11. All Other Airlines	8.2%	273,382	13.5%	11. All Other Airlines	252,734	12.1%
Total Commercial Passengers	-2.5%	2,028,966	100.0%	Total Commercial Passengers	2,081,654	100.0%
	Percent					Market
Top Airlines*	Change	Passengers	Market Share	Top Airlines*	Passengers	Share
1. Southwest + Airtran	-0.5%	1,528,330	70.7%	1. Southwest + Airtran	1,535,405	70.9%
2. American + US Airways	1.0%	202,820	9.4%	2. Delta	202,496	9.4%
3. Delta	-6.5%	189,250	8.8%	3. American + US Airways	200,770	9.3%
4. United + Continental 5. Spirit 6. JetBlue 7. British Ainways	-12.6%	103,640	4.8%	4. United + Continental	118,569	5.5%
5. Spirit	37.3%	67,429	3.1%	5. Spirit	49,098	2.3%
6. JetBlue	3.0%	29,130	1.3%	6. JetBlue	28,269	1.3%
7. British Airways	-3.7%	10,356	0.5%	7. British Airways	10,749	0.5%
8. All Other Airlines	47.0%	29,444	1.4%	8. All Other Airlines	20,034	0.9%
Total Commercial Passengers	-0.2%	2,160,399	100.0%	Total Commercial Passengers	2,165,390	100.0%

\* Includes affiliated regional carriers

Commercial Passenger Market Share Summary								
Total Passengers	Jul 2014	Jul 2013	Change					
National	30.1%	30.2%	-0.1%					
Dulles	33.9%	34.2%	-0.3%					
Baltimore	36.1%	35.6%	0.5%					
Domestic Passengers	Jul 2014	Jul 2013	Change					
National	34.4%	34.3%	0.1%					
Dulles	25.0%	26.0%	-1.0%					
Baltimore	40.6%	39.7%	1.0%					
International Passengers	Jul 2014	Jul 2013	Change					
National	4.6%	4.6%	0.0%					
Dulles	85.9%	84.6%	1.3%					
Baltimore	9.4%	10.8%	-1.3%					

Totals may not sum due to rounding.

## Metropolitan Washington Airports Authority Ronald Reagan Washington National Airport Monthly Air Traffic Summary Report July 2014

Description	Enplaned	Deplaned	Total	Year Ago	% Change
Aircraft Operations					
Commercial:					
Air Carrier:					
Domestic			10,287	10,537	- 2.4
International			142	78	82.1
Transborder			0	19	- 100.0
Total - Air Carrier			10,429	10,634	- 1.9
Regional:					
Domestic			11,572	12,970	- 10.8
International			0	46	- 100.0
Transborder			608	717	- 15.2
Total - Regional			12,180	13,733	- 11.3
Commercial:					
Domestic			21,859	23,507	- 7.0
Transborder			750	860	- 12.8
Total - Commercial			22,609	24,367	- 7.2
Non-Commercial:					
General Aviation			233	344	- 32.3
Military			296	304	- 2.6
Total - Non-Commercial			529	648	- 18.4
Grand Total - Aircraft Operations			23,138	25,015	- 7.5
			23,130	25,015	
Passengers					
Commercial:					
Air Carrier Domestic:					
Scheduled	606,078	593,280	1,199,358	1,211,833	- 1.0
Chartered	0	0	0	0	0.0
Total - Domestic Air Carrier	606,078	593,280	1,199,358	1,211,833	- 1.0
Air Carrier International:					
Scheduled	6,522	6,655	13,177	6,521	102.1
Chartered	0	0	0	0	0.0
Total - International Air Carrier	6,522	6,655	13,177	6,521	102.1
Air Carrier Transborder:					
Scheduled	0	0	0	1,085	- 100.0
Chartered	0	0	0	0	0.0
Total - Transborder Air Carrier	0	0	0	1,085	- 100.0
Total - Air Carrier	612,600	599,935	1,212,535	1,219,439	- 0.6
Regional:					
Domestic	279,745	280,155	559,900	583,969	- 4.1
International	0	0	0	3,112	- 100.0
Transborder	13,323	14,011	27,334	28,587	- 4.4
Total - Regional	293,068	294,166	587,234	615,668	- 4.6
Commercial:					
Domestic	885,823	873,435	1,759,258	1,795,802	- 2.0
Transborder	19,845	20,666	40,511	39,305	3.1
Total - Commercial	905,668	894,101	1,799,769	1,835,107	- 1.9
Non-Commercial:					
General Aviation	584	570	1,154	1,158	- 0.3
Military	204	215	419	530	- 20.9
ivincen y		~10			
Total - Non-Commercial	788	785	1,573	1,688	- 6.8

## Metropolitan Washington Airports Authority Ronald Reagan Washington National Airport Monthly Air Traffic Summary Report July 2014

Description	Enplaned	Deplaned	Total	Year Ago	% Change
Cargo - Tonnes					
Mail:					
Domestic	29	0	30	0	28,949.6
International	0	0	0	0	0.0
Transborder	0	0	0	0	0.0
Total - Mail:	29	0	30	0	28,949.6
Freight + Express:					
Domestic	63	66	129	159	- 18.8
International	0	0	0	0	- 100.0
Transborder	0	0	0	0	- 30.0
Total - Freight + Express:	63	66	129	159	- 18.8
Mail Plus Freight + Express					
Domestic	92	66	158	159	- 0.2
Transborder	0	0	0	0	- 64.3
Grand Total - Cargo	92	66	159	159	- 0.3

## Metropolitan Washington Airports Authority Ronald Reagan Washington National Airport Monthly Air Traffic Summary Report

January 2014 - July 2014

Passengers         Commercial:           Air Camier Domestic:         Scheduled         3,881,294         3,895,504         7,776,798         7,981,563           Chartered         0         0         0         0         0         0           Total - Domestic Air Carrier         3,881,294         3,895,504         7,776,798         7,981,563           Air Carrier International:         Scheduled         15,423         14,610         30,033         22,456           Chartered         0         0         0         0         0         0           Total - International Air Carrier         15,423         14,610         30,033         22,456           Chartered         0         0         0         0         0           Total - International Air Carrier         0         0         0         0           Total - Transborder:         Scheduled         0         0         0         151,788           Chartered         0         0         0         0         51,788         505,807           Regional:         Domestic         1,953,203         1,974,716         3,927,919         3,787,522           International         4,877         4,706         9,643         17,575	n	Enplaned	Deplaned	Total	Year Ago	% Change
Air Carrier:       0       0       73,013         International       330       248         Tanaborder       0       1,108         Total - Air Carrier       69,349       74,369         Regional:       0       85,448       88,109         International       162       279         Tanaborder       4,837       4,357         Total - Air Carrier       90,447       92,745         Commercial:       0       164,467       161,122         Donesito       154,467       161,122       Transborder         Commercial:       159,756       157,114       Non Commercial         Non Commercial       1,499       1,257       167,114         Non Commercial       1,499       1,257       171,571         Passengers         Commercial:       3,881,224       3,885,504       7,776,788       7,981,563         Art Carrier Domestic:       Scheduled       164,22       14,610       30,033       22,456         Chartered       0       0       0       0       0       0       0         Art Carrier Domestic:       Scheduled       16,423       14,610       30,033       22,456       Chartered	Operations					
Domestic         69,019         73,013           International         330         248           Tanaboxider         0         1,108           Tanaboxider         69,349         74,389           Ragional:         85,448         88,109           International         162         279           Tanaboxider         4,837         4,337           Total - Regional         90,447         92,745           Commercial:         Domestic         154,467         161,122           Tanaboxider         154,467         161,122         Tanaboxider           Commercial:         159,766         167,114         Non           Non Commercial         159,766         167,114         Non           Nation         2,466         3,200         Milany         1,257           Total - Non-Commercial         3,965         4,457         Grant Total - Aircraft Operations         163,761         171,571           Passengers         Commercial:         Ar Camier International:         Scheduled         3,881,294         3,895,504         7,776,798         7,981,663           Chartered         0         0         0         0         0         0         0           Total	ıl:					
International         330         248           Transborder         0         1,108           Transborder         68,349         74,369           Regional:         86,448         68,109           International         162         279           Transborder         4,837         4,357           Total - Air Cartier         90,447         92,2745           Commercial:         90,447         92,2745           Dornestic         154,467         161,122           Transborder         5,329         5,992           Total - Commercial         5,329         5,992           Dornestic         159,796         167,114           Non Commercial         2,466         3,200           Military         1,499         1,257           Total - Non-Commercial         3,985         4,457           Arearier Domestic:         3,881,294         3,885,504         7,776,798           Scheduled         3,881,294         3,885,504         7,776,798         7,981,663           Chattered         0         0         0         0         0           Total - Non-Commercial         3,881,294         3,885,504         7,776,798         7,981,663 <t< td=""><td>er:</td><td></td><td></td><td></td><td></td><td></td></t<>	er:					
International         330         248           Transborder         0         1,108           Transborder         68,349         74,369           Regional:         86,448         68,109           International         162         279           Transborder         4,837         4,357           Total - Air Cartier         90,447         92,2745           Commercial:         90,447         92,2745           Dornestic         154,467         161,122           Transborder         5,329         5,992           Total - Commercial         5,329         5,992           Dornestic         159,796         167,114           Non Commercial         2,466         3,200           Military         1,499         1,257           Total - Non-Commercial         3,985         4,457           Arearier Domestic:         3,881,294         3,885,504         7,776,798           Scheduled         3,881,294         3,885,504         7,776,798         7,981,663           Chattered         0         0         0         0         0           Total - Non-Commercial         3,881,294         3,885,504         7,776,798         7,981,663 <t< td=""><td>stic</td><td></td><td></td><td>69,019</td><td>73,013</td><td>- 5.5</td></t<>	stic			69,019	73,013	- 5.5
Total - Air Carrier         69,349         74,369           Regional:	itional			-	-	33.1
Regional:         Big           Domestic         85,448         88,109           International         162         279           Transborder         4,837         4,357           Total - Regional         90,447         92,745           Commercial:         90,447         92,745           Domestic         164,467         161,122           Transborder         5,329         5,992           Total - Commercial         159,796         167,114           Non-Commercial         159,796         167,114           Non-Commercial         1,499         1,257           Total - Non-Commercial         3,965         4,457           Grand Total - Alcraft Operations         163,761         171,571           Passengers         Commercial:         3,881,294         3,895,504         7,776,798         7,981,563           Art Carlier International:         Scheduled         15,423         14,610         30,033         22,456           Chartered         0         0         0         0         0         0           Total - International Air Carrier         15,423         14,610         30,033         22,456         Chartered         0         0         0         0 </td <td></td> <td></td> <td></td> <td></td> <td></td> <td>- 100.0</td>						- 100.0
Domestic         85,448         88,109           International         162         279           Tansborder         4,837         4,357           Total - Regional         90,447         92,745           Commercial:         Domestic         154,467         161,122           Transborder         5,329         5,982         Total - Commercial         159,796         167,114           Non Commercial:         2,466         3,200         Miltary         1,499         1,257           Total - Non Commercial         3,965         4,457         Grand Total - Aircraft Operations         163,761         171,571           Passengers           Cornnercial:         3,891,294         3,895,504         7,776,788         7,981,563           Air Carrier Domestic:         Scheduled         3,881,294         3,895,504         7,776,788         7,981,563           Chartered         0         0         0         0         0         0         0           Air Carrier Domestic:         Scheduled         15,423         14,610         30,033         22,456           Chartered         0         0         0         0         0         0         0         0         0 <t< td=""><td>ir Carrier</td><td></td><td></td><td>69,349</td><td>74,369</td><td>- 6.8</td></t<>	ir Carrier			69,349	74,369	- 6.8
International         162         279           Transborder         4,837         4,557           Total - Regional         90,447         92,745           Commercial:         154,467         161,122           Damestic         154,267         161,122           Transborder         5,329         5,992           Total - Commercial         159,796         167,114           Non Commercial         2,466         3,200           Miltary         1,499         1,257           Total - Non-Commercial         3,965         4,457           Grand Total - Aircraft Operations         163,761         171,571           Passengers         Commercial:         .         .           Air Carrier Domestic:         Scheduled         3,891,294         3,895,504         7,776,798         7,981,563           Chartered         0         0         0         0         0         0           Chartered         0         0         0         0         0         0         0           Air Carrier Transborder:         Scheduled         15,423         14,610         30,033         22,466         Chartered         0         0         0         0         0 <td< td=""><td>l:</td><td></td><td></td><td></td><td></td><td></td></td<>	l:					
Transborder         4,837         4,357           Total - Regional         90,447         92,745           Commercial         154,467         161,122           Transborder         5,329         5,992           Total - Commercial         159,796         167,114           Non-Commercial         159,796         167,114           Non-Commercial         2,466         3,200           Miltary         1,499         1,257           Total - Non-Commercial         3,965         4,457           Grand Total - Aircraft Operations         163,761         171,571           Passengers         5         5         7,981,563           Chartered         0         0         0         0           At Carrier International:         5         Scheduled         15,423         14,610         30,033         22,456           Chartered         0         0         0         0         0         0         0           Total - Domestic Air Carrier         15,423         14,610         30,033         22,456         0           Chartered         0         0         0         0         0         0         0         0         0         0         0 <td>stic</td> <td></td> <td></td> <td>85,448</td> <td>88,109</td> <td>- 3.0</td>	stic			85,448	88,109	- 3.0
Total - Regional         90,447         92,745           Commercial:         -	tional			162	279	- 41.9
Commercial:         154,467         161,122           Dressic         159,796         167,114           Non-Commercial         159,796         167,114           Non-Commercial         2,466         3,200           Military         1.499         1.257           Total - Non-Commercial         3,965         4,457           Grand Total - Aircraft Operations         163,761         171,571           Passengers         3,895,504         7,776,798         7,981,563           Chatered         0         0         0         0           Air Canter Domestic:         Scheduled         3,881,294         3,895,504         7,776,798         7,981,563           Air Canter Domestic Air Carrier         3,81,294         3,895,504         7,776,798         7,981,563           Air Carrier International:         Scheduled         15,423         14,610         30,033         22,466           Chartered         0         0         0         0         0         0           Total - Domestic Air Carrier         15,423         14,610         30,033         22,466         2,466           Air Carrier Transborder:         0         0         0         0         0         0         0	order			4,837	4,357	11.0
Domestic         154,467         161,122           Transborder         5,329         5,992           Total - Commercial         159,796         167,114           Non-Commercial         2,466         3,200           Military         1,499         1,257           Total - Non-Commercial         3,965         4,457           Grand Total - Aircraft Operations         163,761         171,571           Passengers         Commercial:         7,776,798         7,981,563           Air Carrier Domestic:         3,881,294         3,895,504         7,776,798         7,981,563           Chartered         0         0         0         0         0           Total - Domestic:         3,881,294         3,895,504         7,776,798         7,981,563           Air Carrier Totemational:         Scheduled         15,423         14,610         30,033         22,456           Chartered         0         0         0         0         0         0           Total - International:         Scheduled         0         0         0         0         0           Total - Air Carrier         3,896,717         3,910,114         7,806,831         8,055,807           Regional         1	legional			90,447	92,745	- 2.5
Transborder         5,329         5,992           Total - Commercial         19,978         167,114           Non Commercial         2,466         3,200           Miltary         1,499         1,257           Total - Non-Commercial         3,965         4,457           Grand Total - Aircraft Operations         163,761         171,571           Passengers	d:					
Total - Commercial         159,796         167,114           Non-Commercial:         2,466         3,200           Milliay         1,499         1,257           Total - Non-Commercial         3,965         4,457           Grand Total - Aircraft Operations         163,761         171,571           Passengers         163,761         171,571           Commercial:         Air Carrier Domestic:         5           Scheduled         3,881,294         3,895,504         7,776,798         7,981,663           Chartered         0         0         0         0         0           Air Carrier Domestic:         3,881,294         3,895,504         7,776,798         7,981,663           Chartered         0         0         0         0         0           Air Carrier International:         5         5         7,981,663         2,456           Chartered         0         0         0         0         0           Air Carrier International:         5,423         14,610         30,033         22,456           Chartered         0         0         0         0         0           Total - International Air Carrier         3,896,717         3,910,114         7,90	с			154,467	161,122	- 4.1
Non-Commercial:         2,466         3,200           Miliary         1,499         1,257           Total - Non-Commercial         3,965         4,457           Grand Total - Aircraft Operations         163,761         171,571           Passengers         163,761         171,571           Commercial:         Air Carrier Domestic:         5.000         <	rder			5,329	5,992	- 11.1
General Aviation         2.466         3.200           Military         1,499         1,257           Total - Non-Commercial         3.965         4.457           Grand Total - Aircraft Operations         163,761         171,571           Passengers         Commercial         3.895,504         7,776,798         7,981,563           Chartered         0	nmercial			159,796	167,114	- 4.4
Military         1.499         1.257           Total - Non-Commercial         3,965         4,457           Grand Total - Aircraft Operations         163,761         171,571           Passengers           Commercial:         Air Carrier Domestic:         7,776,798         7,961,563           Chartered         0         0         0         0           Total - Domestic Air Carrier         3,881,294         3,895,504         7,776,798         7,961,563           Air Carrier International:         3         7,767,798         7,981,563         7,776,798         7,981,563           Air Carrier International:         5         5         7,767,798         7,981,563         7,776,798         7,981,563           Air Carrier International:         5         5         7,767,798         7,981,563         7,776,798         7,981,563           Air Carrier International:         5         5         7,776,798         7,981,563         7,776,798         7,981,563           Air Carrier Transborder:         5         5         7,776,798         7,981,563         7,776,798         7,981,563           Air Carrier Transborder:         0         0         0         0         0         0         7,776,798         7,778	ercial:					
Total - Non-Commercial         3,965         4,457           Grand Total - Aircraft Operations         163,761         171,571           Passengers         Commercial:         3,881,294         3,895,504         7,776,798         7,981,563           Air Caniter Domestic:         Scheduled         0         0         0         0           Total - Domestic Air Carrier         3,881,294         3,895,504         7,776,798         7,981,563           Air Carrier International:         Scheduled         15,423         14,610         30,033         22,456           Chartered         0         0         0         0         0         0           Air Carrier International:         Scheduled         15,423         14,610         30,033         22,456           Chartered         0         0         0         0         0         0           Total - International Air Carrier         15,423         14,610         30,033         22,456           Chartered         0         0         0         0         0           Total - International         Air Carrier         3,986,717         3,910,114         7,806,831         8,055,807           Regional:         Domestic         1,953,203         1,974,	Aviation			2,466	3,200	- 22.9
Total - Non-Commercial         3,965         4,457           Grand Total - Aircraft Operations         163,761         171,571           Passengers         Commercial:         3,881,294         3,895,504         7,776,798         7,981,563           Air Caniter Domestic:         Scheduled         0         0         0         0           Total - Domestic Air Carrier         3,881,294         3,895,504         7,776,798         7,981,563           Air Carrier International:         Scheduled         15,423         14,610         30,033         22,456           Chartered         0         0         0         0         0         0           Air Carrier International:         Scheduled         15,423         14,610         30,033         22,456           Chartered         0         0         0         0         0         0           Total - International Air Carrier         15,423         14,610         30,033         22,456           Chartered         0         0         0         0         0           Total - International         Air Carrier         3,986,717         3,910,114         7,806,831         8,055,807           Regional:         Domestic         1,953,203         1,974,				1.499	1.257	19.3
Grand Total - Aircraft Operations         163,761         171,571           Passengers         Commercial:         Air Carrier Domestic:         7,776,798         7,981,563           Air Carrier Domestic:         Scheduled         3,881,294         3,895,504         7,776,798         7,981,563           Ontartered         0         0         0         0         0         0           Total - Domestic Air Carrier         3,881,294         3,895,504         7,776,798         7,981,563           Air Carrier International:         Scheduled         15,423         14,610         30,033         22,456           Chartered         0         0         0         0         0         0           Air Carrier Transborder:         Scheduled         0         0         0         0           Scheduled         0         0         0         0         0         0           Total - International Air Carrier         0         0         0         0         0         0           Scheduled         0         0         0         0         0         0         0         0         0         0         0         0         0         0         151,788         -         7         <	-Commercial					- 11.0
Passengers           Commercial:           Air Carrier Domestic:           Scheduled         3,881,294         3,895,504         7,776,798         7,981,563           Chartered         0         0         0         0         0           Total - Domestic Air Carrier         3,881,294         3,895,504         7,776,798         7,981,563           Air Carrier         3,881,294         3,895,504         7,776,798         7,981,563           Air Carrier         3,881,294         3,895,504         7,776,798         7,981,563           Air Carrier Carrier         3,881,294         3,895,504         7,776,798         7,981,563           Air Carrier International:         Scheduled         15,423         14,610         30,033         22,456           Chartered         0         0         0         0         0         0           Air Carrier Transborder:         Scheduled         0         0         0         0         0           Scheduled         0         0         0         0         0         1,778         -           Total - Kir Carrier         3,896,717         3,910,114         7,806,831         8,055,807         -           Regional:         Dome						- 4.6
Commercial:           Air Camier Domestic:           Scheduled         3,881,294         3,895,504         7,776,798         7,981,563           Chartered         0         0         0         0           Total - Domestic Air Carrier         3,881,294         3,895,504         7,776,798         7,981,563           Air Carrier International:          3,881,294         3,895,504         7,776,798         7,981,563           Air Carrier International:          3,821,294         3,895,504         7,776,798         7,981,563           Air Carrier International:          3,821,294         3,895,504         7,776,798         7,981,563           Air Carrier International Air Carrier         0         0         0         0         0           Total - International Air Carrier         15,423         14,610         30,033         22,456           Air Carrier Transborder:          Scheduled         0         0         0         0           Scheduled         0         0         0         0         0         0         0           Total - Karrier         3,896,717         3,910,114         7,806,831         8,055,807         Regional:         1,953,203         1,974,716 </td <td></td> <td></td> <td></td> <td>100,701</td> <td>111,071</td> <td></td>				100,701	111,071	
Air Carrier Domestic:         Scheduled         3,881,294         3,895,504         7,776,798         7,981,563           Chartered         0 <t< td=""><td>lers</td><td></td><td></td><td></td><td></td><td></td></t<>	lers					
Scheduled         3,881,294         3,895,504         7,776,798         7,981,563           Chartered         0         0         0         0         0           Total - Dornestic Air Carrier         3,881,294         3,895,504         7,776,798         7,981,563           Air Carrier International:          3,881,294         3,895,504         7,776,798         7,981,563           Air Carrier International:          5         15,423         14,610         30,033         22,456           Chartered         0         0         0         0         0         0           Air Carrier Transborder:          Scheduled         0         0         0         0         0           Scheduled         0         0         0         0         0         0         0           Air Carrier Transborder:            5         5         7         7,806,831         8,055,807           Total - Karrier         3,896,717         3,910,114         7,806,831         8,055,807         7           Regional:           1,953,203         1,974,716         3,927,919         3,787,522           Intemational         4,87	:					
Chartered         0         0         0         0           Total - Domestic Air Carrier         3,881,294         3,895,504         7,776,798         7,981,563           Air Carrier International:         Scheduled         15,423         14,610         30,033         22,456           Chartered         0         0         0         0         0         0           Total - International Air Carrier         15,423         14,610         30,033         22,456           Chartered         0         0         0         0         0           Total - International Air Carrier         15,423         14,610         30,033         22,456           Air Carrier Transborder:         Scheduled         0         0         0         0         0           Scheduled         0         0         0         0         0         0         0           Total - Karrier         0         0         0         0         0         0         0           Total - Air Carrier         3,896,717         3,910,114         7,806,831         8,055,807         7,775           Regional:         1,953,203         1,974,716         3,927,919         3,787,522           International	er Domestic:					
Total - Domestic Air Carrier         3,881,294         3,895,504         7,776,798         7,981,563           Air Carrier International:         Scheduled         15,423         14,610         30,033         22,456           Chartered         0         0         0         0         0         0           Total - International Air Carrier         15,423         14,610         30,033         22,456           Air Carrier Transborder:         Scheduled         0         0         0         51,788           Scheduled         0         0         0         0         0         0           Chartered         0         0         0         0         51,788         -           Total - Air Carrier         3,896,717         3,910,114         7,806,831         8,055,807           Regional:         Domestic         1,953,203         1,974,716         3,927,919         3,787,522           International         4,877         4,766         9,643         17,575           Transborder         99,613         95,327         194,940         149,928           Total - Regional         2,057,693         2,074,809         4,132,502         3,955,025           Commercial:         Domestic	led	3,881,294	3,895,504	7,776,798	7,981,563	- 2.6
Air Carrier International:         Scheduled       15,423       14,610       30,033       22,456         Chartered       0       0       0       0         Total - International Air Carrier       15,423       14,610       30,033       22,456         Air Carrier Transborder:       5       30,033       22,456       30,033       22,456         Air Carrier Transborder:       5       5       5       5       5       5         Scheduled       0       0       0       0       0       0         Chartered       0       0       0       0       0       0         Total - Air Carrier       3,896,717       3,910,114       7,806,831       8,055,807         Regional:       0       0       0       0       0       15,788         Domestic       1,953,203       1,974,716       3,927,919       3,787,522       11         International       4,877       4,766       9,643       17,575       17         Tansborder       99,613       95,327       194,940       149,928       149,928         Total - Regional       2,057,693       2,074,809       4,132,502       3,955,025       Commercial:	red				-	0.0
Scheduled         15,423         14,610         30,033         22,456           Chartered         0         0         0         0         0           Total - International Air Carrier         15,423         14,610         30,033         22,456           Air Carrier Transborder.         3         30,033         22,456         30,033         22,456           Air Carrier Transborder.         5         5         5         5         5         5         5         5         7           Scheduled         0         0         0         0         0         0         7 <td< td=""><td>Domestic Air Carrier</td><td>3,881,294</td><td>3,895,504</td><td>7,776,798</td><td>7,981,563</td><td>- 2.6</td></td<>	Domestic Air Carrier	3,881,294	3,895,504	7,776,798	7,981,563	- 2.6
Chartered         0         0         0         0           Total - International Air Carrier         15,423         14,610         30,033         22,456           Air Carrier Transborder:         Scheduled         0         0         0         51,788           Scheduled         0         0         0         0         0         0           Chartered         0         0         0         0         0         0           Total - Transborder Air Carrier         0         0         0         0         0           Total - Air Carrier         3,896,717         3,910,114         7,806,831         8,055,807           Regional:           1,953,203         1,974,716         3,927,919         3,787,522           International         4,877         4,766         9,643         17,575         77           Transborder         99,613         95,327         194,940         149,928         1041-9,928           Total - Regional         2,057,693         2,074,809         4,132,502         3,955,025         10           Commercial:            5,834,497         5,870,220         11,704,717         11,769,085 <td< td=""><td>er International:</td><td></td><td></td><td></td><td></td><td></td></td<>	er International:					
Total - International Air Carrier         15,423         14,610         30,033         22,456           Air Carrier Transborder:         Scheduled         0         0         0         51,788         -           Scheduled         0         0         0         0         0         0         0           Chartered         0         0         0         0         51,788         -           Total - Transborder Air Carrier         3,896,717         3,910,114         7,806,831         8,055,807           Regional:         0         0         0         9,613         9,27,919         3,787,522           International         4,877         4,766         9,643         17,575         Transborder         99,613         95,327         194,940         149,928           Total - Regional         2,057,693         2,074,809         4,132,502         3,955,025         Commercial:           Domestic         5,834,497         5,870,220         11,704,717         11,769,085         Transborder         119,913         114,703         234,616         241,747           Total - Commercial         5,954,410         5,984,923         11,939,333         12,010,832           Non-Commercial:         General Aviation	lled	15,423	14,610	30,033	22,456	33.7
Air Carrier Transborder:         Scheduled       0       0       0       51,788         Chartered       0       0       0       0         Total - Transborder Air Carrier       0       0       0       51,788         Total - Air Carrier       3,896,717       3,910,114       7,806,831       8,055,807         Regional:       0       0       0       51,788       7         Domestic       1,953,203       1,974,716       3,927,919       3,787,522         International       4,877       4,766       9,643       17,575         Transborder       99,613       95,327       194,940       149,928         Total - Regional       2,057,693       2,074,809       4,132,502       3,955,025         Commercial:       0       0       5,834,497       5,870,220       11,704,717       11,769,085         Transborder       119,913       114,703       234,616       241,747         Total - Commercial:       5,954,410       5,984,923       11,939,333       12,010,832         Non-Commercial:       General Aviation       5,385       5,263       10,648       9,102         Military       2,281       2,247       4,528       4,775 </td <td>red</td> <td>0</td> <td>0</td> <td>0</td> <td>0</td> <td>0.0</td>	red	0	0	0	0	0.0
Scheduled         0         0         0         51,788         -           Chartered         0	nternational Air Carrier	15,423	14,610	30,033	22,456	33.7
Chartered         0         0         0         0           Total - Transborder Air Carrier         0         0         0         51,788           Total - Air Carrier         3,896,717         3,910,114         7,806,831         8,055,807           Regional:         1,953,203         1,974,716         3,927,919         3,787,522           International         4,877         4,766         9,643         17,575           Transborder         99,613         95,327         194,940         149,928           Total - Regional         2,057,693         2,074,809         4,132,502         3,955,025           Commercial:         2,057,693         2,074,809         4,132,502         3,955,025           Commercial:         5,834,497         5,870,220         11,704,717         11,769,085           Transborder         119,913         114,703         234,616         241,747           Total - Commercial         5,954,410         5,984,923         11,939,333         12,010,832           Non-Commercial:         General Aviation         5,385         5,263         10,648         9,102           Military         2,281         2,247         4,528         4,775	er Transborder:					
Total - Transborder Air Carrier00051,788Total - Air Carrier3,896,7173,910,1147,806,8318,055,807Regional:Domestic1,953,2031,974,7163,927,9193,787,522International4,8774,7669,64317,575Transborder99,61395,327194,940149,928Total - Regional2,057,6932,074,8094,132,5023,955,025Commercial:Domestic5,834,4975,870,22011,704,71711,769,085Transborder119,913114,703234,616241,747Total - Commercial:5,954,4105,984,92311,939,33312,010,832Non-Commercial:General Aviation5,3855,26310,6489,102Military2,2812,2474,5284,775	lled	0	0	0	51,788	- 100.0
Total - Air Carrier         3,896,717         3,910,114         7,806,831         8,055,807           Regional:            3,927,919         3,787,522            Domestic         1,953,203         1,974,716         3,927,919         3,787,522            International         4,877         4,766         9,643         17,575            Transborder         99,613         95,327         194,940         149,928            Total - Regional         2,057,693         2,074,809         4,132,502         3,955,025            Commercial:             3,984,497         5,870,220         11,704,717         11,769,085            Transborder         119,913         114,703         234,616         241,747            Total - Commercial         5,954,410         5,984,923         11,939,333         12,010,832           Non-Commercial:             9,102           Military         2,281         2,247         4,528         4,775	ed	0	0	0	0	0.0
Regional:         1,953,203         1,974,716         3,927,919         3,787,522           International         4,877         4,766         9,643         17,575           Transborder         99,613         95,327         194,940         149,928           Total - Regional         2,057,693         2,074,809         4,132,502         3,955,025           Commercial:         0         0         119,913         114,703         234,616         241,747           Total - Commercial         5,954,410         5,984,923         11,939,333         12,010,832           Non-Commercial:         0         0         2,281         2,247         4,528         4,775	ransborder Air Carrier	0	0	0	51,788	- 100.0
Domestic         1,953,203         1,974,716         3,927,919         3,787,522           International         4,877         4,766         9,643         17,575           Transborder         99,613         95,327         194,940         149,928           Total - Regional         2,057,693         2,074,809         4,132,502         3,955,025           Commercial:         Domestic         5,834,497         5,870,220         11,704,717         11,769,085           Transborder         119,913         114,703         234,616         241,747           Total - Commercial:         5,954,410         5,984,923         11,939,333         12,010,832           Non-Commercial:         General Aviation         5,385         5,263         10,648         9,102           Military         2,281         2,247         4,528         4,775	Air Carrier	3,896,717	3,910,114	7,806,831	8,055,807	- 3.1
International4,8774,7669,64317,575Transborder99,61395,327194,940149,928Total - Regional2,057,6932,074,8094,132,5023,955,025Commercial:05,834,4975,870,22011,704,71711,769,085Transborder119,913114,703234,616241,747Total - Commercial5,954,4105,984,92311,939,33312,010,832Non-Commercial:5,3855,26310,6489,102Military2,2812,2474,5284,775	d:					
Transborder99,61395,327194,940149,928Total - Regional2,057,6932,074,8094,132,5023,955,025Commercial: </td <td>tic</td> <td>1,953,203</td> <td>1,974,716</td> <td>3,927,919</td> <td>3,787,522</td> <td>3.7</td>	tic	1,953,203	1,974,716	3,927,919	3,787,522	3.7
Total - Regional         2,057,693         2,074,809         4,132,502         3,955,025           Commercial:	tional	4,877	4,766	9,643	17,575	- 45.1
Commercial:         5,834,497         5,870,220         11,704,717         11,769,085           Domestic         5,834,497         5,870,220         11,704,717         11,769,085           Transborder         119,913         114,703         234,616         241,747           Total - Commercial         5,954,410         5,984,923         11,939,333         12,010,832           Non-Commercial:         General Aviation         5,385         5,263         10,648         9,102           Military         2,281         2,247         4,528         4,775	order	99,613	95,327	194,940	149,928	30.0
Domestic5,834,4975,870,22011,704,71711,769,085Transborder119,913114,703234,616241,747Total - Commercial5,954,4105,984,92311,939,33312,010,832Non-Commercial:General AviationGeneral Aviation5,3855,26310,6489,102Military2,2812,2474,5284,775	Regional	2,057,693	2,074,809	4,132,502	3,955,025	4.5
Transborder119,913114,703234,616241,747Total - Commercial5,954,4105,984,92311,939,33312,010,832Non-Commercial:General Aviation5,3855,26310,6489,102Military2,2812,2474,5284,775	:					
Total - Commercial         5,954,410         5,984,923         11,939,333         12,010,832           Non-Commercial:	ic	5,834,497	5,870,220	11,704,717	11,769,085	- 0.5
Non-Commercial:         5,385         5,263         10,648         9,102           General Aviation         2,281         2,247         4,528         4,775						- 2.9
General Aviation5,3855,26310,6489,102Military2,2812,2474,5284,775	mercial	5,954,410	5,984,923	11,939,333	12,010,832	- 0.6
Military         2,281         2,247         4,528         4,775	ercial:					
Military         2,281         2,247         4,528         4,775	Aviation	5,385	5,263	10,648	9,102	17.0
Total - Non-Commercial 7,666 7,510 15,176 13,877		2,281		4,528	4,775	- 5.2
	-Commercial	7,666	7,510	15,176	13,877	9.4
Grand Total - Passengers 5,962,076 5,992,433 11,954,509 12,024,709	tal - Passengers	5,962,076	5,992,433	11,954,509	12,024,709	- 0.6

## Metropolitan Washington Airports Authority Ronald Reagan Washington National Airport Monthly Air Traffic Summary Report January 2014 - July 2014

Description	Enplaned	Deplaned	Total	Year Ago	% Change
Cargo - Tonnes					
Mail:					
Domestic	197	18	215	2	13,712.8
International	0	0	0	0	0.0
Transborder	0	0	0	0	0.0
Total - Mail:	197	18	215	2	13,712.8
Freight + Express:					
Domestic	566	448	1,014	1,217	- 16.6
International	0	0	0	0	- 100.0
Transborder	0	0	1	1	- 40.2
Total - Freight + Express:	567	449	1,015	1,218	- 16.7
Mail Plus Freight + Express					
Domestic	763	466	1,229	1,218	0.9
Transborder	0	0	1	1	- 45.9
Grand Total - Cargo	763	467	1,230	1,219	0.9

## Metropolitan Washington Airports Authority Ronald Reagan Washington National Airport Monthly Air Traffic Summary Report August 2013 - July 2014

Total         Commercial         Total         Commercial         Total         Commercial         Total         Commercial         277,920         284,945         Commercial         Total         Commercial         277,920         284,945         Commercial         Commercial         277,920         284,945         Commercial         Commercial         277,920         284,945         Commercial         Commercial         277,920         284,945         Commercial         Commercial         2,595         1,705         Commercial         2,595         1,705         Commercial         Commercial         2,693         1,309         Commercial         2,693         1,309         Commercial         2,693         1,705         Commercial         Commercial         2,600         0         0         0         Commercial         2,600         0         0         0         0	Description	Enplaned	Deplaned	Total	Year Ago	% Change
Air Carrier:         119,206         124,86         -           Domestic         119,206         124,86         -           International         416         3.38         -           Tanaborder         0         2.215         -           Domestic         119,622         127,237         -           Domestic         149,537         149,073         -           International         289         406         -           Taraborder         8,472         8.229         -           Commercial         288,743         273,759         -           Domestic         288,743         273,759         -           Transborder         9,177         11,168         -           One Commercial         28,570         284,945         -           Otal - Commercial         4,323         5,730         -           Cenceal Aviation         4,323         5,730         -           Total - Non-Commercial         6,918         7,435         -           Cancer Id total - Aircraft Operations         284,838         292,380         -           Passengers         -         -         -         -           Conteretal         0 <td>Aircraft Operations</td> <td></td> <td></td> <td></td> <td></td> <td></td>	Aircraft Operations					
Demestic         119.206         124.685         -           Itternational         416         336         -           Total - Air Carrier         0         2.215         -           Total - Air Carrier         119.622         127.237         -           Regional         119.622         127.237         -           Domestic         148.537         148.073         Itternational         2.89         406         -           Taraborder         2.89         406         -         Taraborder         159.228         177.708         Commercial         2.29         Total - Aegonal         159.228         177.708         Commercial         2.29         Total - Commercial         9.177         11.168         -         Total - Commercial         2.177         2.84.945         -         Non-Commercial         2.177         2.29         2.84.945         -         Total - Varian Varian         2.595         1.705         -         Total - Varian Varian         2.595         1.705         -         -         -         Total - Varian Varian         -         -         -         -         -         -         -         -         -         -         -         -         -         -         -         - <td>Commercial:</td> <td></td> <td></td> <td></td> <td></td> <td></td>	Commercial:					
Interactional         416         338           Transborder         0         2,215         -           Transborder         119,622         127,237         -           Regional:         2         129,237         -           Domestic         149,537         149,073         -           International         2.88         4.66         -           Transborder         8,472         8,229         -           Total - Regional         158,288         157,708         -           Commercial:         0         9,177         11,186         -           Dornestic         2,87,709         2,84,945         -         -           Total - Commercial         2,177,920         284,945         -         -           Non Commercial         4,323         5,730         -         -           Ceneral Aviation         4,323         5,730         -         -           Total - Non-Commercial         6,918         7,435         -         -           Carlor Domestic         -         2,555         1,705         -         -           Total - Non-Commercial         -         6,620,188         6,606,009         13,226,197         13,579,94	Air Carrier:					
Total - Air Carrier         0         2.215         -           Total - Air Carrier         119,622         127,237         -           Regional:         -	Domestic			119,206	124,686	- 4.4
Total - Air Carrier         119,622         127,237           Regional:         149,537         149,073           International         289         406           Tonsborder         8,472         8,229           Total - Regional         158,238         157,708           Commercial:         268,743         273,759         -           Donestic         268,743         273,759         -           Transborder         9,177         11,166         -           Total - Commercial         277,920         284,945         -           Non-Commercial:         277,920         284,945         -           Non-Commercial:         4,323         5,730         -           Miltary         2,395         1,705         -           Grand Total - Aircraft Operations         284,838         292,380         -           Passengers         -         0         0         0         0           Conterol         6,620,188         6,606,009         13,226,197         13,579,949         -           At Canter Donestic:         -         -         0         0         0         0           Scheduled         19,952         18,804         38,756	International			416	336	23.8
Regional:         1         1         1           Demestic         149,537         149,073           International         289         406           Total - Regional         158,289         157,709           Commercial:         268,743         273,759           Donestic         288,743         273,759           Transborder         9,177         11,186           Total - Commercial         277,920         284,945           Non Commercial         2,395         1,705           General Aviation         4,323         5,730           Grand Total - Aircraft Operations         284,838         292,380           Passengers         Commercial:         -           Ar Carrier Domestic:         Scheduled         6,620,188         6,606,009         13,226,197         13,579,949           Or Total - Nercent Air Carrier         6,620,188         6,606,009         13,226,197         13,579,949           Air Carrier Domestic:         Scheduled         19,952         18,804         38,756         32,149           Chartered         0         0         0         0         0         0           Total - International:         -         Scheduled         19,952         18,8	Transborder			0	2,215	- 100.0
Domestic         149,537         149,073           International         289         406         -           Transborder         8,472         8,229           Total - Regional         158,298         157,708           Commercial:         268,743         273,759         -           Domestic         268,743         273,759         -           Tarls-Dornmercial         277,920         284,945         -           Non Commercial         277,920         284,945         -           Non Commercial         6,918         7,435         -           Ceneral Aviation         4,323         5,730         -           Milkay         2,595         1,705         -           Total - Non Commercial         6,918         7,435         -           Grand Total - Altcraft Operations         284,838         292,380         -           Passengers         -         -         -         -           Commercial:         Ari Camer Domestic:         -         -         -           Scheduled         19,952         18,804         38,756         32,149         -           Othatered         0         0         0         0         -	Total - Air Carrier			119,622	127,237	- 6.0
International         289         406         -           Transborder         8,472         8,229         -           Total - Regional         158,288         157,708         -           Domestic         268,743         273,759         -           Tansborder         9,177         11,186         -           Total - Commercial         277,920         284,945         -           Non-Commercial         2,595         1,705         -           General Aviation         4,323         5,730         -           Total - Non Commercial         6,918         7,435         -           Grand Total - Aircraft Operations         284,838         292,380         -           Passengers         -         -         -         -           Commercial:         Air Carrier Domestic:         -         -         -           Air Carrier Domestic:         -         -         -         -           Scheduled         6,620,188         6,606,009         13,226,197         13,579,949         -           Total - Nonestic Air Carrier         6,620,188         6,600,009         13,226,197         13,579,949         -           Total - Internetonal         19,952         <	Regional:					
Transborder         8,472         8,229           Total - Regional         156,298         157,708           Commercial:         268,743         273,759         -           Damestic         9,177         11,186         -           Total - Commercial         277,920         224,945         -           Non-Commercial         2,595         1,705         -           Grenerl Aviation         4,323         5,730         -           Millary         2,595         1,705         -           Total - Non-Commercial         6,918         7,435         -           Grand Total - Aircraft Operations         284,838         292,380         -           Passengers         -         -         -         -           Contercial:         Air Carrier Domestic:         -         -         -           Scheduled         6,620,188         6,606,009         13,226,197         13,579,949         -           Air Carrier International:         -         -         0         0         0         0         -           Scheduled         19,952         18,804         38,756         32,149         -         -           Air Carrier Transborder:         -	Domestic			149,537	149,073	0.3
Total - Regional         158.298         157,708           Commercial:         268,743         273,759         -           Dornestic         9,177         11,166         -           Total - Commercial         277,920         284,945         -           One Commercial:         277,920         284,945         -           General Aviation         4,323         5,730         -           Total - Non-Commercial         6,918         7,435         -           Grand Total - Aircraft Operations         284,838         292,380         -           Passengers         Commercial:         -         -         -           Air Carrier Domestic:         Scheduled         6,600,09         13,226,197         13,579,949         -           Total - Domestic Air Carrier         6,620,188         6,600,09         13,226,197         13,579,949         -           Air Carrier International:         Scheduled         0         0         0         0         0           Scheduled         19,952         18,804         38,756         32,149         -           Chartered         0         0         0         0         0         0         0         0         0         0	International			289	406	- 28.8
Commercial:         268,743         273,759         -           Transborder         9,177         11,166         -           Total - Commercial         277,920         264,945         -           Non-Commercial         277,920         264,945         -           General Aviation         4.323         5,730         -           Military         2,595         1,705         -           Total - Non-Commercial         6,918         7,435         -           Grand Total - Aircraft Operations         284,838         292,380         -           Passengers         -         -         -         -           Commercial:         Air Carrier Domestic:         -         -         -           Scheduled         6,620,188         6,606,009         13,226,197         13,579,949         -           Air Carrier International:         -         -         -         -         -         -           Scheduled         19,952         18,804         38,756         32,149         -           Oratel - International Air Carrier         19,952         18,804         38,756         32,149           Ortat - Carrier International:         -         -         -         - <td>Transborder</td> <td></td> <td></td> <td>8,472</td> <td>8,229</td> <td>3.0</td>	Transborder			8,472	8,229	3.0
Domestic         268,743         273,759         -           Transborder         9,177         11,186         -           Total - Commercial         277,920         284,945         -           Non-Commercial         4,323         5,730         -           General Aviation         4,323         5,730         -           Military         2,595         1,705         -           Total - Non-Commercial         6,918         7,435         -           Grand Total - Aircraft Operations         284,838         292,380         -           Passengers         Commercial:         -         -         -           Ar Carrier Domestic:         Scheduled         6,620,188         6,606,009         13,226,197         13,579,949         -           Air Carrier Domestic: Air Carrier         6,620,188         6,606,009         13,226,197         13,579,949         -           Air Carrier International:         -         -         -         -         -           Scheduled         19,952         18,804         38,756         32,149         -           Air Carrier Transborder:         -         -         -         -         -         -         -         -         -	Total - Regional			158,298	157,708	0.4
Transborder         9,177         11,186         -           Total - Commercial         277,920         284,945         -           General Aviation         4,323         5,730         -           General Aviation         4,323         5,730         -           Grand Total - Aircraft Operations         284,838         292,380         -           Grand Total - Aircraft Operations         284,838         292,380         -           Passengers         Commercial:         -         -           Air Carrier Domestic:         Scheduled         6,620,188         6,606,009         13,226,197         13,579,949           Chartered         0         0         0         0         0         0           Total - Domestic: Air Carrier         6,620,188         6,606,009         13,226,197         13,579,949         -           Air Carrier International:         -         -         -         0         0         0           Scheduled         19,952         18,804         38,756         32,149         -           Air Carrier International:         -         -         -         0         0         0           Total - International:         -         -         -	Commercial:					
Total - Commercial         277,920         284,945         -           Non-Commercial         4,323         5,730         -           General Aviation         4,323         5,730         -           Milkary         2,595         1,705         -           Total - Non-Commercial         6,918         7,435         -           Grand Total - Aircraft Operations         284,838         292,380         -           Passengers         Commercial:         -         -         -           Air Carrier Domestic:         Scheduled         6,620,188         6,606,009         13,226,197         13,579,949         -           Total - Domestic Air Carrier         6,620,188         6,606,009         13,226,197         13,579,949         -           Total - Domestic Air Carrier         6,620,188         6,606,009         13,226,197         13,579,949         -           Air Carrier International:         Scheduled         19,952         18,804         38,756         32,149           Chatered         0         0         0         0         0         0           Total - International Air Carrier         19,952         18,804         38,756         32,149         -           Air Carrier Transborder: <td>Domestic</td> <td></td> <td></td> <td>268,743</td> <td>273,759</td> <td>- 1.8</td>	Domestic			268,743	273,759	- 1.8
Non-Commercial:         4,323         5,730           General Aviation         4,323         5,730         -           Millary         2,595         1,705         -           Total - Non-Commercial         6,918         7,435         -           Grand Total - Aircraft Operations         284,838         292,380         -           Passengers         -         -         -         -           Commercial:         -         -         -         0         0         0           Air Carrier Domestic:         -         6,620,188         6,606,009         13,226,197         13,579,949         -           Chartered         0         0         0         0         0         0         0           Total - Domestic Air Carrier         6,620,188         6,606,009         13,226,197         13,579,949         -           Air Carrier International:         -         -         0         0         0         0           Chartered         0         0         0         0         0         0         0           Total - International Air Carrier         19,952         18,804         38,756         32,149         -           Air Carrier Transborder	Transborder			9,177	11,186	- 18.0
General Aviation         4.323         5.730         -           Military         2,595         1.705         -           Total - Non-Commercial         6,918         7,435         -           Grand Total - Aircraft Operations         284,838         292,380         -           Passengers         -         -         -         -           Commercial:         Air Carrier Dorestic:         -	Total - Commercial			277,920	284,945	- 2.5
Military         2,595         1,705           Total - Non-Commercial         6,918         7,435         -           Grand Total - Aircraft Operations         284,838         292,380         -           Passengers         Commercial:         -         -         -           Air Cartier Domestic:         Scheduled         6,620,188         6,606,009         13,226,197         13,579,949         -           Chartered         0         0         0         0         0         -         -           Air Cartier International:         Scheduled         19,952         18,804         38,756         32,149         -           Air Cartier International:         Scheduled         19,952         18,804         38,756         32,149           Chartered         0         0         0         0         0         -           Air Cartier Transborder:         Scheduled         0         0         0         0         -           Scheduled         0         0         0         0         0         -         -           Scheduled         0         0         0         0         0         0         -         -         -         -         -	Non-Commercial:					
Total - Non-Commercial         6,918         7,435           Grand Total - Aircraft Operations         284,838         292,380         -           Passengers         Commercial:         Air Carrier Domestic:         Scheduled         6,620,188         6,606,009         13,226,197         13,579,949         -           Chartered         0 <td< td=""><td>General Aviation</td><td></td><td></td><td>4,323</td><td>5,730</td><td>- 24.6</td></td<>	General Aviation			4,323	5,730	- 24.6
Total - Non-Commercial         6,918         7,435           Grand Total - Aircraft Operations         284,838         292,380         -           Passengers         Commercial:         Air Carrier Domestic:         Scheduled         6,620,188         6,606,009         13,226,197         13,579,949         -           Chartered         0 <td< td=""><td>Military</td><td></td><td></td><td>2,595</td><td>1.705</td><td>52.2</td></td<>	Military			2,595	1.705	52.2
Grand Total - Aircraft Operations         284,838         292,380         -           Passengers Commercial:         Air Carrier Domestic: Scheduled         6,620,188         6,606,009         13,226,197         13,579,949         -           Total - Dornestic Air Carrier         6,620,188         6,606,009         13,226,197         13,579,949         -           Air Carrier         0         0         0         0         0         0         0           Air Carrier International:         Scheduled         19,952         18,804         38,756         32,149           Air Carrier International:         Scheduled         19,952         18,804         38,756         32,149           Air Carrier International Air Carrier         19,952         18,804         38,756         32,149           Air Carrier Transborder:         Scheduled         0         0         0         0           Total - International Air Carrier         0         0         0         104,963         -           Total - Regional:         Domestic         3,342,342         3,356,994         6,699,336         6,448,863           International         8,480         8,631         17,111         25,393         -           Tatal - Kregional         3,522,40	-			·		- 7.0
Passengers           Commercial:           Air Carrier Domestic:           Scheduled         6,620,188         6,606,009         13,226,197         13,579,949         -           Chartered         0         0         0         0         0         0         -           Air Carrier         6,620,188         6,606,009         13,226,197         13,579,949         -           Air Carrier International:          - <td></td> <td></td> <td></td> <td></td> <td></td> <td></td>						
$\begin{array}{llllllllllllllllllllllllllllllllllll$				204,050	292,300	- 2.0
Air Carrier Domestic:         Scheduled $6,620,188$ $6,606,009$ $13,226,197$ $13,579,949$ Chartered       0       0       0       0         Total - Domestic Air Carrier $6,620,188$ $6,606,009$ $13,226,197$ $13,579,949$ Air Carrier International:       Scheduled $19,952$ $18,804$ $38,756$ $32,149$ Air Carrier International Air Carrier $19,952$ $18,804$ $38,756$ $32,149$ Air Carrier Transborder:       Scheduled       0       0       0       0         Scheduled       0       0       0       0       0         Chartered       0       0       0       0       0         Air Carrier Transborder:       Scheduled       0       0       0       0         Scheduled       0       0       0       0       0       0         Total - Karrier       6,640,140       6,624,813       13,264,953       13,717,061       -         Regional:       Domestic $3,342,342$ $3,356,994$ $6,699,336$ $6,448,363$ International $8,480$ $8,631$ 17,111 $25,393$	Passengers					
$\begin{array}{c c c c c c c c c c c c c c c c c c c $	Commercial:					
Chartered         0         0         0         0           Total - Domestic Air Carrier         6,620,188         6,606,009         13,226,197         13,579,949         -           Air Carrier International:         Scheduled         19,952         18,804         38,756         32,149           Chartered         0         0         0         0         0         0           Total - International Air Carrier         19,952         18,804         38,756         32,149           Air Carrier Transborder:         Scheduled         0         0         0         0           Scheduled         0         0         0         104,963         -           Chartered         0         0         0         0         0           Total - Karrier         6,640,140         6,624,813         13,264,953         13,717,061           Regional:         Domestic         3,342,342         3,356,994         6,699,336         6,448,363           International         8,480         8,631         17,111         25,393         -           Transborder         171,578         168,194         339,772         255,115         -           Total - Regional         3,522,400         3,533,819<	Air Carrier Domestic:					
$\begin{tabular}{ c c c c c c c c c c c c c c c c c c c$	Scheduled	6,620,188	6,606,009	13,226,197	13,579,949	- 2.6
Air Carrier International:           Scheduled         19,952         18,804         38,756         32,149           Chartered         0         0         0         0         0           Total - International Air Carrier         19,952         18,804         38,756         32,149           Air Carrier Transborder:         Scheduled         0         0         0         104,963         -           Scheduled         0         0         0         0         104,963         -           Chartered         0         0         0         0         0         104,963         -           Total - Transborder Air Carrier         6,640,140         6,624,813         13,264,953         13,717,061         -           Regional:         Domestic         3,342,342         3,356,994         6,699,336         6,448,363           International         8,480         8,631         17,111         25,393         -           Transborder         171,578         168,194         339,772         255,115         -           Total - Regional         3,522,400         3,533,819         7,056,219         6,728,871         -           Commercial:         Domestic         9,962,530         9,	Chartered	0	0	0	0	0.0
Scheduled         19,952         18,804         38,756         32,149           Chartered         0         0         0         0         0           Total - International Air Carrier         19,952         18,804         38,756         32,149           Air Carrier Transborder:         Scheduled         0         0         0         104,963         -           Scheduled         0         0         0         0         0         0         0           Total - Transborder:         Scheduled         0	Total - Domestic Air Carrier	6,620,188	6,606,009	13,226,197	13,579,949	- 2.6
Scheduled         19,952         18,804         38,756         32,149           Chartered         0         0         0         0         0           Total - International Air Carrier         19,952         18,804         38,756         32,149           Air Carrier Transborder:         Scheduled         0         0         0         104,963         -           Scheduled         0         0         0         0         0         0         0           Total - Transborder:         Scheduled         0	Air Carrier International:					
$\begin{array}{c c c c c c c c c c c c c c c c c c c $		19,952	18,804	38,756	32,149	20.6
Air Carrier Transborder:           Scheduled         0         0         0         104,963         -           Chartered         0         0         0         0         0         0           Total - Transborder Air Carrier         0         0         0         104,963         -           Total - Air Carrier         6,640,140         6,624,813         13,264,953         13,717,061         -           Regional:	Chartered	0	0	0	0	0.0
Scheduled         0         0         0         104,963         -           Chartered         0	Total - International Air Carrier	19,952	18,804	38,756	32,149	20.6
Scheduled         0         0         0         104,963         -           Chartered         0	Air Carrier Transborder					
Chartered         0         0         0         0           Total - Transborder Air Carrier         0         0         0         104,963         -           Total - Air Carrier         6,640,140         6,624,813         13,264,953         13,717,061         -           Regional:		0	0	0	104.963	- 100.0
Total - Transborder Air Carrier         0         0         0         104,963         -           Total - Air Carrier         6,640,140         6,624,813         13,264,953         13,717,061         -           Regional:         0         0         0,6624,813         13,264,953         13,717,061         -           Domestic         3,342,342         3,356,994         6,699,336         6,448,363         -           International         8,480         8,631         17,111         25,393         -           Transborder         171,578         168,194         339,772         255,115         -           Total - Regional         3,522,400         3,533,819         7,056,219         6,728,871         -           Commercial:         0         0         19,962,530         9,963,003         19,925,533         20,028,312         -           Transborder         200,010         195,629         395,639         417,620         -           Total - Commercial:         0         0         10,162,540         10,158,632         20,321,172         20,445,932         -           Non-Commercial:         General Aviation         8,354         8,142         16,496         14,221           Military <td></td> <td></td> <td></td> <td></td> <td></td> <td>0.0</td>						0.0
Regional:         Non-Second Second Seco	Total - Transborder Air Carrier				104,963	- 100.0
Domestic         3,342,342         3,356,994         6,699,336         6,448,363           International         8,480         8,631         17,111         25,393         -           Transborder         171,578         168,194         339,772         255,115         -           Total - Regional         3,522,400         3,533,819         7,056,219         6,728,871         -           Commercial:         Domestic         9,962,530         9,963,003         19,925,533         20,028,312         -           Transborder         200,010         195,629         395,639         417,620         -           Total - Commercial:         0         10,162,540         10,158,632         20,321,172         20,445,932         -           Non-Commercial:         General Aviation         8,354         8,142         16,496         14,221           Military         3,632         3,585         7,217         8,579         -           Total - Non-Commercial         11,986         11,727         23,713         22,800         -	Total - Air Carrier	6,640,140	6,624,813	13,264,953	13,717,061	- 3.3
International         8,480         8,631         17,111         25,393         -           Transborder         171,578         168,194         339,772         255,115         -           Total - Regional         3,522,400         3,533,819         7,056,219         6,728,871         -           Commercial:	Regional:					
International         8,480         8,631         17,111         25,393         -           Transborder         171,578         168,194         339,772         255,115         -           Total - Regional         3,522,400         3,533,819         7,056,219         6,728,871         -           Commercial:	Domestic	3,342,342	3,356,994	6,699,336	6,448,363	3.9
Total - Regional         3,522,400         3,533,819         7,056,219         6,728,871           Commercial:	International	8,480	8,631	17,111	25,393	- 32.6
Commercial:         9,962,530         9,963,003         19,925,533         20,028,312         -           Transborder         200,010         195,629         395,639         417,620         -           Total - Commercial         10,162,540         10,158,632         20,321,172         20,445,932         -           Non-Commercial:         General Aviation         8,354         8,142         16,496         14,221           Military         3,632         3,585         7,217         8,579         -           Total - Non-Commercial         11,986         11,727         23,713         22,800	Transborder	171,578	168,194	339,772	255,115	33.2
Domestic9,962,5309,963,00319,925,53320,028,312-Transborder200,010195,629395,639417,620-Total - Commercial10,162,54010,158,63220,321,17220,445,932-Non-Commercial:General Aviation8,3548,14216,49614,221Military3,6323,5857,2178,579-Total - Non-Commercial11,98611,72723,71322,800	Total - Regional	3,522,400	3,533,819	7,056,219	6,728,871	4.9
Transborder200,010195,629395,639417,620-Total - Commercial10,162,54010,158,63220,321,17220,445,932-Non-Commercial:General Aviation8,3548,14216,49614,221Military3,6323,5857,2178,579-Total - Non-Commercial11,98611,72723,71322,800	Commercial:					
Total - Commercial         10,162,540         10,158,632         20,321,172         20,445,932         -           Non-Commercial:	Domestic	9,962,530	9,963,003	19,925,533	20,028,312	- 0.5
Non-Commercial:         8,354         8,142         16,496         14,221           General Aviation         3,632         3,585         7,217         8,579         -           Military         3,632         11,986         11,727         23,713         22,800	Transborder		195,629	395,639	417,620	- 5.3
General Aviation8,3548,14216,49614,221Military3,6323,5857,2178,579-Total - Non-Commercial11,98611,72723,71322,800	Total - Commercial	10,162,540	10,158,632	20,321,172	20,445,932	- 0.6
Military         3,632         3,585         7,217         8,579         -           Total - Non-Commercial         11,986         11,727         23,713         22,800         -						
Total - Non-Commercial         11,986         11,727         23,713         22,800		8,354	8,142	16,496	14,221	16.0
	•	3,632	3,585			- 15.9
	Total - Non-Commercial	11,986	11,727	23,713	22,800	4.0
Grand Total - Passengers 10,174,526 10,170,359 20,344,885 20,468,732 -	Grand Total - Passengers	10,174,526	10,170,359	20,344,885	20,468,732	- 0.6

## Metropolitan Washington Airports Authority Ronald Reagan Washington National Airport Monthly Air Traffic Summary Report August 2013 - July 2014

Description	Enplaned	Deplaned	Total	Year Ago	% Change
Cargo - Tonnes					
Mail:					
Domestic	227	43	269	5	5,057.0
International	0	0	0	0	0.0
Transborder	0	0	0	0	- 100.0
Total - Mail:	227	43	269	5	5,034.7
Freight + Express:					
Domestic	904	738	1,642	3,839	- 57.2
International	0	0	0	0	- 100.0
Transborder	1	1	1	1	- 10.6
Total - Freight + Express:	905	739	1,644	3,840	- 57.2
Mail Plus Freight + Express					
Domestic	1,131	781	1,912	3,844	- 50.3
Transborder	1	1	1	2	- 18.1
Grand Total - Cargo	1,131	782	1,913	3,846	- 50.3

## Metropolitan Washington Airports Authority Washington Dulles International Airport Monthly Air Traffic Summary Report July 2014

Description	Enplaned	Deplaned	Total	Year Ago	% Change
Aircraft Operations					
Commercial:					
Air Carrier:					
Domestic			6,139	6,693	- 8.3
International			3,493	3,346	4.4
Transborder			0	3	- 100.0
Total - Air Carrier			9,632	10,042	- 4.1
Regional:					
Domestic			11,226	12,488	- 10.1
International			0	0	0.0
Transborder			1,022	1,043	- 2.0
Total - Regional			12,248	13,531	- 9.5
Commercial:					
Domestic			17,365	19,181	- 9.5
International			4,515	4,392	2.8
Total - Commercial			21,880	23,573	- 7.2
Non-Commercial:					
General Aviation			2,960	3,047	- 2.9
Military			41	123	- 66.7
Total - Non-Commercial			3,001	3,170	- 5.3
Grand Total - Aircraft Operations			24,881	26,743	- 7.0
Passengers					
Commercial:					
Air Carrier Domestic:					
Scheduled	405,501	402,280	807,781	846,604	- 4.6
Chartered	245	260	505	786	- 35.8
Total - Domestic Air Carrier	405,746	402,540	808,286	847,390	- 4.6
Air Carrier International:					
Scheduled	335,615	370,496	706,111	674,649	4.7
Chartered	504	484	988	1,194	- 17.3
Total - International Air Carrier	336,119	370,980	707,099	675,843	4.6
Air Carrier Transborder:					
Scheduled	0	0	0	0	0.0
Chartered	0	0	0	118	- 100.0
Total - Transborder Air Carrier	0	0	0	118	- 100.0
Total - Air Carrier	741,865	773,520	1,515,385	1,523,351	- 0.5
Regional:	,		- , ,	-,,	
Domestic	239,692	228,122	167 911	511 625	- 8.6
International	239,092	885	467,814 1,133	511,625 0	- 8.0
Transborder	22,213	22,421	44,634	46,678	- 4.4
Total - Regional	262,153		513,581	558,303	
	202,133	251,428	515,561	558,505	- 8.0
Commercial:	0.45 400	000 000	1 070 100	1 050 015	0.1
Domestic	645,438	630,662	1,276,100	1,359,015	- 6.1
International Total - Commercial	358,580 1,004,018	394,286 1,024,948	752,866 2,028,966	722,639 2,081,654	4.2 - 2.5
	1,004,010	1,0%4,340	2,020,300	2,001,004	- ŵ.J
Non-Commercial:					
General Aviation	6,236	5,624	11,860	11,555	2.6
Military Total - Non-Commercial	0	0	0 11 860	0	0.0 2.6
	6,236	5,624	11,860	11,555	
Grand Total - Passengers	1,010,254	1,030,572	2,040,826	2,093,209	- 2.5

## Metropolitan Washington Airports Authority Washington Dulles International Airport Monthly Air Traffic Summary Report

July 2014

Description	Enplaned	Deplaned	Total	Year Ago	% Change
Cargo - Tonnes					
Mail:					
Domestic	196	324	520	425	22.4
International	151	17	168	1,362	- 87.7
Total - Mail:	347	341	688	1,787	- 61.5
Freight + Express:					
Domestic	3,997	3,225	7,222	6,449	12.0
International	5,228	9,707	14,934	11,259	32.6
Total - Freight + Express:	9,225	12,931	22,156	17,708	25.1
Mail Plus Freight + Express					
Domestic	4,193	3,549	7,742	6,874	12.6
International	5,379	9,723	15,102	12,620	19.7
Grand Total - Cargo	9,572	13,272	22,844	19,495	17.2

## Metropolitan Washington Airports Authority Washington Dulles International Airport Monthly Air Traffic Summary Report January 2014 - July 2014

Description	Enplaned	Deplaned	Total	Year Ago	% Change
Aircraft Operations					
Commercial:					
Air Carrier:					
Domestic			39,434	42,847	- 8.0
International			21,148	20,940	1.0
Transborder			0	12	- 100.0
Total - Air Carrier			60,582	63,799	- 5.0
Regional:			,		
Domestic			78,590	84,465	- 7.0
International			330	0	100.0
Transborder			5,338	6,039	- 11.6
Total - Regional			84,258	90,504	- 6.9
Commercial:			- ,	,	
Domestic			118,024	127,312	- 7.3
International			26,816	26,991	- 0.6
Total - Commercial			144,840	154,303	- 6.1
Non-Commercial:				,	
			00.000	04.010	4.0
General Aviation			23,093	24,212	- 4.6
Military			353	590	- 40.2
Total - Non-Commercial			23,446	24,802	- 5.5
Grand Total - Aircraft Operations			168,286	179,105	- 6.0
Passengers					
Commercial:					
Air Canier Domestic:					
Scheduled	2,455,631	2,495,424	4,951,055	5,222,291	- 5.2
Chartered	3,903	3,908	7,811	10,937	- 28.6
Total - Domestic Air Carrier	2,459,534	2,499,332	4,958,866	5,233,228	- 5.2
		· · ·	· · ·	· · ·	
Air Canier International: Scheduled	1,935,539	1 057 120	2 902 679	3,781,518	2.0
Chartered	2,981	1,957,139 2,834	3,892,678 5,815	7,748	2.9 - 24.9
Total - International Air Carrier	1,938,520	1,959,973	3,898,493	3,789,266	2.9
	1,000,020	1,000,010	0,000,400	0,700,200	2.0
Air Carrier Transborder:	_	_	_	_	
Scheduled	0	0	0	0	0.0
Chartered	0	0	0	473	- 100.0
Total - Transborder Air Carrier	0	0	0	473	- 100.0
Total - Air Carrier	4,398,054	4,459,305	8,857,359	9,022,967	- 1.8
Regional:	1 000 057		0.040.040	0.400.740	
Domestic	1,632,257	1,611,555	3,243,812	3,432,713	- 5.5
International Transborder	11,057	7,899 122,859	18,956	0 249,778	100.0 - 6.2
	111,393		234,252		
Total - Regional	1,754,707	1,742,313	3,497,020	3,682,491	- 5.0
Commercial:					
Domestic	4,091,791	4,110,887	8,202,678	8,665,941	- 5.3
International Tatal Commencial	2,060,970	2,090,731	4,151,701	4,039,517	2.8
Total - Commercial	6,152,761	6,201,618	12,354,379	12,705,458	- 2.8
Non-Commercial:					
General Aviation	44,625	42,946	87,571	88,390	- 0.9
Military	158	158	316	677	- 53.3
Total - Non-Commercial	44,783	43,104	87,887	89,067	- 1.3
Grand Total - Passengers	6,197,544	6,244,722	12,442,266	12,794,525	- 2.8

## Metropolitan Washington Airports Authority Washington Dulles International Airport Monthly Air Traffic Summary Report January 2014 - July 2014

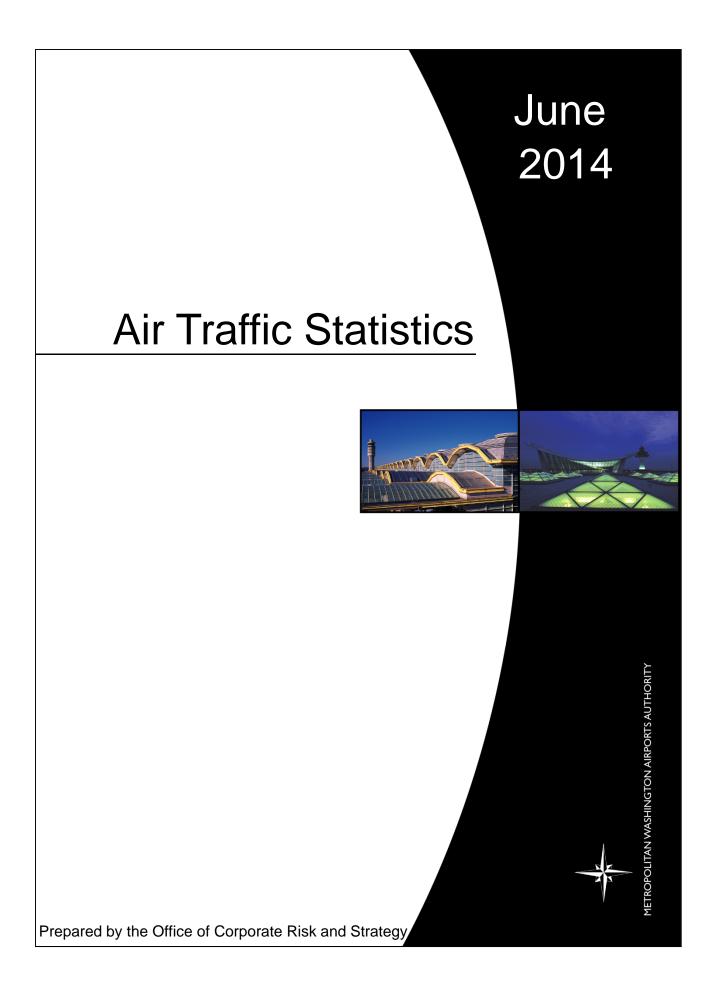
Description	Enplaned	Deplaned	Total	Year Ago	% Change
Cargo - Tonnes					
Mail:					
Domestic	1,369	2,658	4,027	2,958	36.1
International	1,344	335	1,679	2,363	- 28.9
Total - Mail:	2,713	2,993	5,706	5,320	7.2
Freight + Express:					
Domestic	25,420	21,078	46,498	53,478	- 13.1
International	40,850	61,350	102,200	86,854	17.7
Total - Freight + Express:	66,271	82,427	148,698	140,331	6.0
Mail Plus Freight + Express					
Domestic	26,789	23,735	50,525	56,436	- 10.5
International	42,194	61,685	103,879	89,216	16.4
Grand Total - Cargo	68,984	85,420	154,404	145,652	6.0

## Metropolitan Washington Airports Authority Washington Dulles International Airport Monthly Air Traffic Summary Report August 2013 - July 2014

Description	Enplaned	Deplaned	Total	Year Ago	% Change
Aircraft Operations					
Commercial:					
Air Carrier:					
Domestic			70,564	74,694	- 5.5
International			36,036	34,969	3.1
Transborder			1	13	- 92.3
Total - Air Carrier			106,601	109,676	- 2.8
Regional:					
Domestic			139,248	143,743	- 3.1
International			433	0	100.0
Transborder			9,854	10,836	- 9.1
Total - Regional			149,535	154,579	- 3.3
Commercial:					
Domestic			209,812	218,437	- 3.9
International			46,324	45,818	1.1
Total - Commercial			256,136	264,255	- 3.1
Non-Commercial:					
General Aviation			40,099	41,154	- 2.6
Military			747	884	- 15.5
Total - Non-Commercial			40,846	42,038	- 2.8
Grand Total - Aircraft Operations			296,982	306,293	- 3.0
Passengers					
Commercial:					
Air Carrier Domestic:					
Scheduled	4,284,435	4,350,428	8,634,863	9,065,803	- 4.8
Chartered	7,927	7,616	15,543	19,310	- 19.5
Total - Domestic Air Carrier	4,292,362	4,358,044	8,650,406	9,085,113	- 4.8
Air Carrier International:					
Scheduled	3,299,576	3,335,570	6,635,146	6,402,571	3.6
Chartered	4,967	4,781	9,748	13,087	- 25.5
Total - International Air Carrier	3,304,543	3,340,351	6,644,894	6,415,658	3.6
	-,,	-,,		-,,	
Air Carrier Transborder:	0	0	0	0	0.0
Scheduled Chartered	0	0	0	0	0.0
Total - Transborder Air Carrier	50 50	139 139	189 189	473 473	- 60.0 - 60.0
Total - Air Carrier	7,596,955	7,698,534	15,295,489	15,501,244	- 1.3
Regional:	7,530,355	7,030,334	13,233,403	13,301,244	- 1.5
-	9 909 495	9 990 079	5 609 407	E 01E EE1	0.7
Domestic International	2,868,435 13,378	2,829,972 10,354	5,698,407 23,732	5,915,551 0	- 3.7 100.0
Transborder	207,102	220,517	427,619	439,933	- 2.8
	3,088,915		6,149,758	6,355,484	
Total - Regional Commercial:	3,088,915	3,060,843	0,149,758	0,333,484	- 3.2
Domestic	7,160,797	7 199 016	1/ 2/9 912	15,000,664	13
International	3,525,073	7,188,016 3,571,361	14,348,813 7,096,434	6,856,064	- 4.3 3.5
Total - Commercial	10,685,870	10,759,377	21,445,247	21,856,728	- 1.9
Non-Commercial:		-,,	, -+,	,	110
General Aviation	75,230	73,537	148,767	148,421	0.2
Military	402	73,537 390	148,767 792	148,421 800	- 1.0
Total - Non-Commercial	75,632	73,927	149,559	149,221	0.2
Grand Total - Passengers	10,761,502	10,833,304	21,594,806	22,005,949	- 1.9
	10,701,302	10,000,004	21,004,000	22,003,343	- 1.3

## Metropolitan Washington Airports Authority Washington Dulles International Airport Monthly Air Traffic Summary Report August 2013 - July 2014

Description Enplane		Deplaned	Total	Year Ago	% Change
Cargo - Tonnes					
Mail:					
Domestic	2,420	4,579	7,000	4,843	44.5
International	5,457	3,575	9,032	3,761	140.1
Total - Mail:	7,878	8,154	16,031	8,605	86.3
Freight + Express:					
Domestic	43,963	36,644	80,608	97,404	- 17.2
International	63,371	102,103	165,474	150,952	9.6
Total - Freight + Express:	107,334	138,747	246,082	248,356	- 0.9
Mail Plus Freight + Express					
Domestic	46,384	41,223	87,607	102,247	- 14.3
International	68,828	105,678	174,506	154,713	12.8
Grand Total - Cargo	115,212	146,901	262,113	256,960	2.0



## **Air Traffic Summary** June 2014

Passenger Activity (in Millions)								is)			
			Curr	ent Mor	nth	Yea	ar-to-Da	ate	Last	12 Mon	ths
			DCA	IAD	System	DCA	IAD	System	DCA	IAD	System
Total	Ρ	assengers	1.8	2.0	3.8	10.2	10.4	20.6	20.4	21.6	42.0
Ĕ		% Change	0.5%	(3.4%)	(1.5%)	(0.3%)	(2.8%)	(1.6%)	(0.2%)	(1.6%)	(1.0%)
cial	ш	Passengers	1.8	1.3	3.1	9.9	6.9	16.9	20.0	14.4	34.4
mercial	ă	% Change	0.5%	(6.0%)	(2.3%)	(0.3%)	(5.2%)	(2.4%)	(0.1%)	(4.1%)	(1.9%)
Comn	Int'l	Passengers	< 0.1	0.7	0.7	0.2	3.4	3.6	0.4	7.1	7.5
ပိ	5	% Change	1.3%	1.7%	1.7%	(4.1%)	2.5%	2.1%	(5.2%)	3.8%	3.3%

Note: System totals may not sum due to rounding.

#### U.S. industry average passenger enplanements as reported by Airlines for America (A4A):

Enplanements	<b>Current Month</b>	Year-to-Date
System	2.2%	2.0%
Domestic	2.1%	1.7%
International	3.2%	4.1%

#### Ronald Reagan Washington National Airport

Domestic commercial passenger activity increased 0.5% in June 2014. Significant activity by carrier ٠ follows:

Airline	Comments
American + US Airways	<ul> <li>3.7% decrease in passenger activity</li> <li>Increased service to Boston in March 2014 and Charlotte, Hartford, Los Angeles, and St. Louis in June 2014</li> <li>Reduced service to Buffalo, Norfolk, and Pittsburgh, in January 2014,</li> </ul>
	Albany, Charleston (WV), Des Moines, Manchester (NH), Memphis, Nashville, Raleigh, and Wilmington (NC) in June 2014
	<ul> <li>Discontinued service to Augusta (GA), Fayetteville, Fort Myers, Fort Walton Beach, Jacksonville (NC), Little Rock, Omaha, and San Diego in June 2014 in accordance with planned route divestitures as a result of the merger</li> </ul>
Delta	9.1% increase in passenger traffic
	<ul> <li>New service to Madison and Omaha in March 2014</li> </ul>
	<ul> <li>Increased service to New York La Guardia in October 2013 and Minneapolis in April 2014</li> </ul>
	Reduced service to Atlanta in September 2013 and Memphis in January 2014
United	1.3% decrease in passenger activity
	<ul> <li>Reduced a daily departure to Chicago O'Hare in June 2014</li> </ul>
Southwest	27.2% increase in passenger activity
	<ul> <li>New service to Houston Hobby in August 2013 and Kansas City in March 2014</li> <li>Discontinued service to Orlando in September 2013</li> </ul>

- Transborder passenger traffic increased slightly (1.3%) as a result of new service to Nassau by JetBlue. • American + US Airways discontinued service to Montreal and Nassau as a result of planned route divestitures related to the merger.
- The combined American + US Airways, including its regional affiliates, had the largest commercial • passenger market share with 56.2%, a decrease compared to 58.8% in June 2013.

#### Washington Dulles International Airport

#### **Domestic Passenger Activity**

• Domestic commercial passenger activity declined 6.0% in June 2014. Significant activity by carrier follows:

Airline	Comments
United	5.8% decrease in passenger activity
	<ul> <li>Nine fewer daily departures as a result of service adjustments, including</li> </ul>
	discontinued service to Salt Lake City in December 2013, Albuquerque in April
	2014, Ft. Lauderdale in May 2014, and Binghamton, Miami, and San Juan (PR)
	in June 2014
Delta	<ul> <li>9.1% decrease in passenger activity</li> </ul>
	<ul> <li>Discontinued service to New York La Guardia in January 2014 and reduced</li> </ul>
	service to Atlanta in September 2013 and Minneapolis in January 2014

#### International Passenger Activity

• June 2014 international commercial passenger traffic increased 1.7%. Significant activity by carrier follows:

Airline	Comments
United	0.6% decrease in passenger activity
	<ul> <li>Discontinued service to San Salvador in April 2014, reduced service to Kuwait in October 2013, and London and Montreal in November 2013</li> </ul>
	<ul> <li>Increased service to Cancun, Guatemala City, and San Jose (Costa Rica) in March 2014, and Aruba, Grand Cayman, Montego Bay, Punta Cana, and Vancouver in June 2014</li> </ul>
	<ul> <li>Began service to Madrid and Nassau in June 2014</li> </ul>
Air China	New service to Beijing began in June 2014
TACA	Increased service to San Salvador
Etihad	25.7% increase in passenger activity due to aircraft upgauging
Brussels	New service to Brussels began in June 2013

• United Airlines, including its regional affiliates, had the largest commercial passenger market share of 64.6%, a decrease compared to 65.5% in June 2013.

#### Cargo Activity

- For the month of June, total cargo increased 6.3% from 2013. Domestic cargo declined 8.6% mainly due to a 14.6% decline in Dulles's largest domestic cargo carrier, FedEx. FedEx activity at BWI declined 13.5%.
- International cargo increased 15.2% due to increases on All Nippon (42.5%), United (6.0%), and Emirates (37.1%), as well as Air China, which began operations in June 2014.

#### **Baltimore-Washington International Airport**

- Current month commercial passenger activity vs. June 2013 decreased 1.9%.
- BWI passenger activity outpaced activity at Dulles by 94.3k commercial passengers (4.8%) and National by 249.8k passengers (13.7%). International passenger volume decreased 4.4% to 74.8k compared to 78.2k in June 2013.
- Southwest had the largest passenger market share with 71.2%, a decrease from 71.3% in June 2013.
- Cargo activity totaled 8.4k metric tonnes, a 7.5% decrease from a year earlier.

## Ronald Reagan Washington National Airport SH&E Air Traffic Schedule Activity

## June 2014 vs. June 2013

June 2014:	Departures	Airlines*	Unduplicated Cities
Domestic Passenger service (daily) information -			
Mainline Regional Domestic Total	184 <u>241</u> 425	9 <u>9</u> 18	  85
Transborder/International Passenger service (weekly) information	ı -		
Mainline Regional Transborder/International Total	2 <u>92</u> 94	1 <u>4</u> 5	  5

June 2013:	Departures	Airlines*	Unduplicated Cities
Domestic Passenger service (daily) information	-		
Mainline	189	9	
Regional	<u>233</u>	9	
Domestic Total	422	18	84
Transborder/International Passenger service (weekly) information	on -		
Mainline	30	2	
Regional	<u>65</u>	<u>3</u>	
Transborder/International Total	95	<u>3</u> 5	5

\* The following airlines are counted as one airline:

Southwest and AirTran American and US Airways Regional carriers flying for multiple mainline carriers

## Washington Dulles International Airport SH&E Air Traffic Schedule Activity

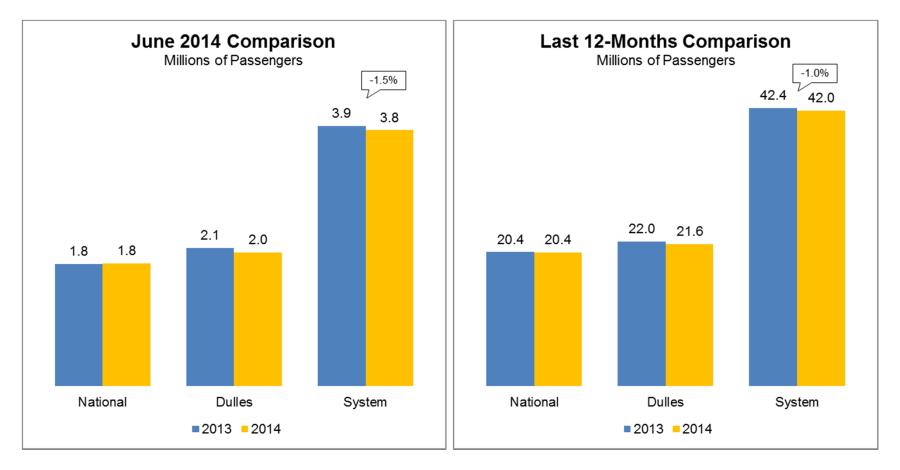
## June 2014 vs. June 2013

June 2014:	Departures	Airlines*	Unduplicated Cities
Domestic Passenger service (daily) information ·	-		
Mainline Regional Domestic Total Transborder/International Passenger service (weekly) informatio	115 <u>194</u> 309 <b>n -</b>	8 <u>11</u> 19	  78
Mainline Regional Transborder/International Total	365 <u>82</u> 447	25 <u>4</u> 29	  44

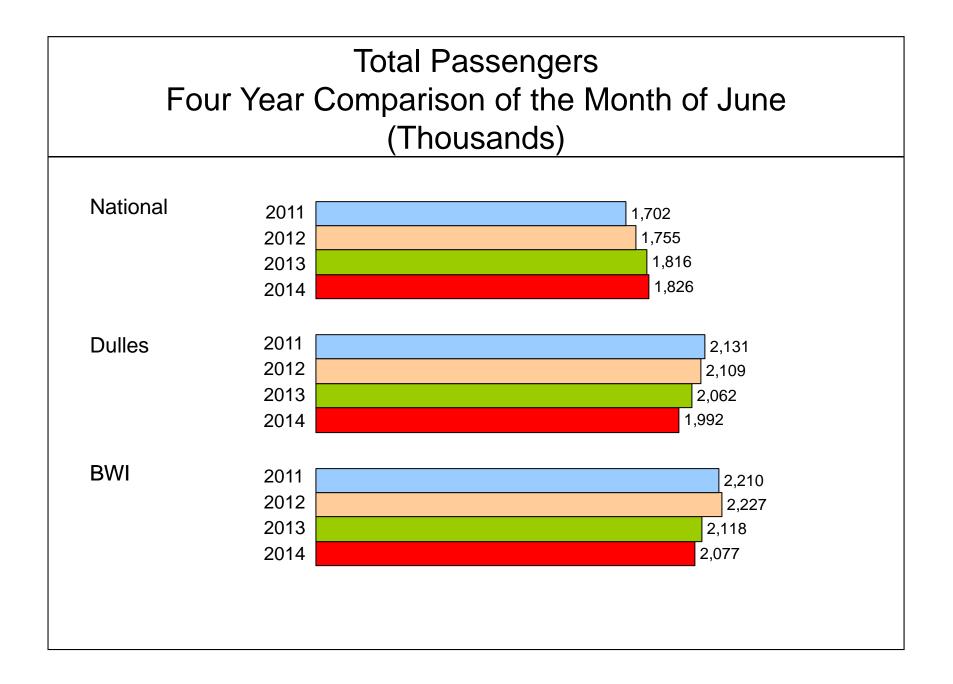
June 2013:	Departures	Airlines	Unduplicated Cities
Domestic Passenger service (daily) information	n -		
Mainline	119	8	
Regional	<u>201</u>	<u>11</u>	
Domestic Total	320	19	83
Transborder/International Passenger service (weekly) informat	ion -		
Mainline	377	24	
Regional	88	_5	
Transborder/International Total	465	<u>5</u> 29	44

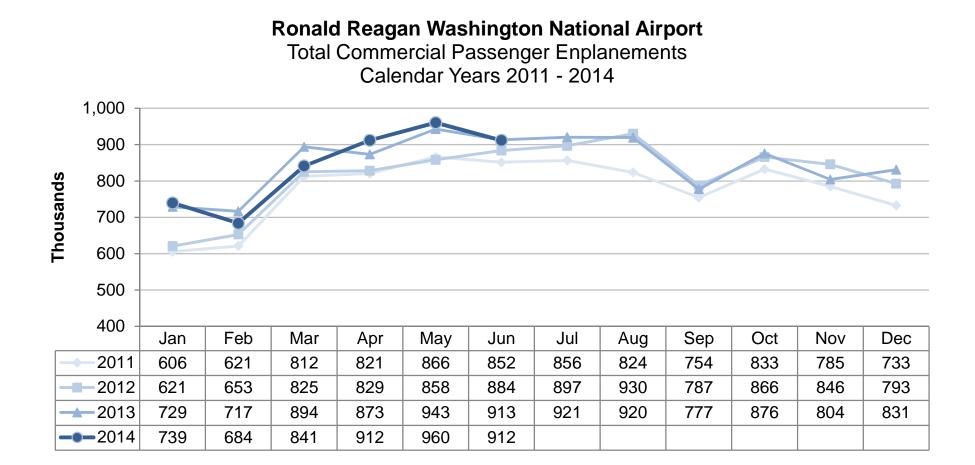
\* The following airlines are counted as one airline: Pacific Wings and Sun Air International Regional carriers flying for multiple mainline carriers

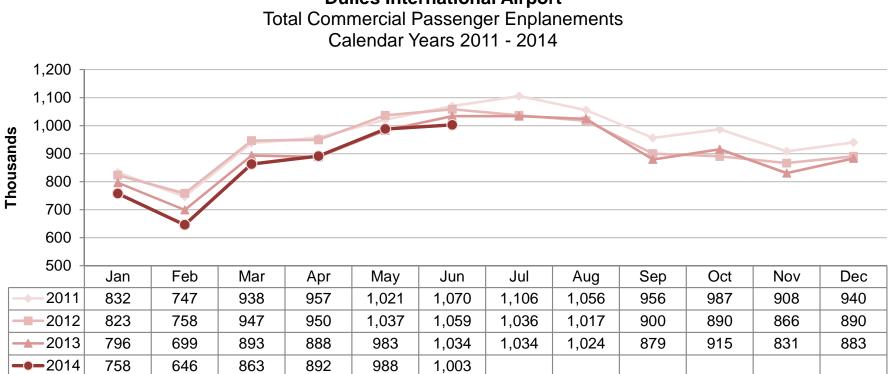
# Passenger Trends



\* System totals may not sum due to rounding.







**Dulles International Airport** 

#### Commercial Passenger Market Share and Percent Change of Top Airlines in the Washington and Baltimore Region

Jun	June 2014 J			June 2	013	
Top Airlines*	Percent Change	Passengers	Market Share	Top Airlines*	Passengers	Market Share
1. American + US Airways	-4.0%	1,024,484	56.2%	1. American + US Airways	1,067,069	58.8%
2. Delta	9.1%	292,832	16.1%	2. Delta	268,416	14.8%
3. United	-1.3%	172,863	9.5%	3. United	175,154	9.7%
4. JetBlue	13.6%	117,086	6.4%	4. JetBlue	103,097	5.7%
4. JetBlue 5. Southwest + Airtran 6. Alaska 7. Frontier	27.2%	109,332	6.0%	5. Southwest + Airtran	85,936	4.7%
6. Alaska	3.5%	36,398	2.0%	6. Frontier	44,309	2.4%
7. Frontier	-35.6%	28.557	1.6%	7. Alaska	35.178	1.9%
8. Air Canada	11.6%	22,889	1.3%	8. Air Canada	20,518	1.1%
9. Sun Country	51.8%	11,212	0.6%	9. Sun Country	7,388	0.4%
10. Virgin America	18.8%	7,447	0.4%	10. Virgin America	6,268	0.4%
To. Virgin America	10.070	7,447	0.4 %	TO: Virgin America	0,200	0.376
Total Commercial Passengers	0.5%	1,823,100	100.0%	Total Commercial Passengers	1,813,333	100.0%
	Percent					Market
Top Airlines*	Change	Passengers	Market Share	Top Airlines*	Passengers	Share
1. United	-4.6%	1.278.803	64.6%	1. United	1,341,051	65.5%
2. American + US Airways	-4.9%	95.517	4.8%	2. American + US Airways	100.467	4.9%
3. Delta	-9.1%	79.590	4.0%	3. Delta	87,517	4.3%
4. Southwest	-6.0%	51.809	2.6%	4. Southwest	55,104	2.7%
5. Lufthansa	-3.0%	44,799	2.3%	5. Lufthansa	46,175	2.7%
6. JetBlue	-12.3%	44,799	2.3%	6. JetBlue	46,078	2.3%
	-12.3%		1.9%			1.9%
7. British Airways		37,658		7. British Airways	39,355	
o. Virgin America	-2.0%	36,305	1.8%	8. Air France	38,289	1.9%
9. Air France	-5.2%	36,290	1.8%	9. Virgin America	37,057	1.8%
10. TACA	23.9%	21,526	1.1%	10. Emirates	19,491	1.0%
11. All Other Airlines	7.4%	255,963	12.9%	11. All Other Airlines	238,328	11.6%
Total Commercial Passengers	-3.4%	1,978,659	100.0%	Total Commercial Passengers	2,048,912	100.0%
	Percent					Market
Top Airlines*	Change	Passengers	Market Share	Top Airlines*	Passengers	Share
1. Southwest + Airtran	-2.1%	1,475,535	71.2%	1. Southwest + Airtran	1,507,887	71.3%
2. American + US Airways	0.8%	192,729	9.3%	2. American + US Airways	191,251	9.0%
3 Delta	-5.5%	183,687	8.9%	3. Delta	194,400	9.2%
4. United + Continental	-19.7%	94,791	4.6%	<ol> <li>United + Continental</li> </ol>	118,048	5.6%
5. Spirit	45.1%	63,938	3.1%	5. Spirit	44,079	2.1%
4. United + Continental 5. Spirit 6. JetBlue	0.4%	29.327	1.4%	6. JetBlue	29.215	1.4%
7. British Airways	-1.5%	10,601	0.5%	7. British Airways	10,765	0.5%
8. All Other Airlines	20.7%	22,280	1.1%	8. All Other Airlines	18,452	0.9%
Total Commercial Passengers	-1.9%	2,072,888	100.0%	Total Commercial Passengers	2,114,097	100.0%

\* Includes affiliated regional carriers

Commercial Passenger Market Share Summary							
Total Passengers	Jun 2014	Jun 2013	Change				
National	31.0%	30.3%	0.7%				
Dulles	33.7%	34.3%	-0.6%				
Baltimore	35.3%	35.4%	-0.1%				
Domestic Passengers	Jun 2014	Jun 2013	Change				
National	35.2%	34.3%	0.9%				
Dulles	25.3%	26.3%	-1.0%				
Baltimore	39.5%	39.3%	0.1%				
International Passengers	Jun 2014	Jun 2013	Change				
National	4.8%	4.8%	0.0%				
Dulles	86.0%	85.5%	0.5%				
Baltimore	9.2%	9.7%	-0.5%				

Totals may not sum due to rounding.

## Metropolitan Washington Airports Authority Ronald Reagan Washington National Airport Monthly Air Traffic Summary Report

June 2014

Description	Enplaned	Deplaned	Total	Year Ago	% Change
Aircraft Operations					
Commercial:					
Air Carrier:					
Domestic			10,169	10,299	- 1.3
International			118	80	47.5
Transborder			0	118	- 100.0
Total - Air Carrier			10,287	10,497	- 2.0
Regional:					
Domestic			11,865	12,466	- 4.8
International			6	42	- 85.7
Transborder			637	609	4.6
Total - Regional			12,508	13,117	- 4.6
Commercial:					
Domestic			22,034	22,765	- 3.2
Transborder			761	849	- 10.4
Total - Commercial			22,795	23,614	- 3.5
Non-Commercial:					
General Aviation			339	370	- 8.4
Military			325	247	31.6
Total - Non-Commercial			664	617	7.6
Grand Total - Aircraft Operations			23,459	24,231	- 3.2
			,	,	
Passengers					
Commercial:					
Air Carrier Domestic:					
Scheduled	600,849	601,265	1,202,114	1,200,180	0.2
Chartered	0	0	0	0	0.0
Total - Domestic Air Carrier	600,849	601,265	1,202,114	1,200,180	0.2
Air Carrier International:					
Scheduled	4,702	4,044	8,746	6,041	44.8
Chartered	0	0	0	0	0.0
Total - International Air Carrier	4,702	4,044	8,746	6,041	44.8
Air Carrier Transborder:					
Scheduled	0	0	0	6,753	- 100.0
Chartered	0	0	0	0	0.0
Total - Transborder Air Carrier	0	0	0	6,753	- 100.0
Total - Air Carrier	605,551	605,309	1,210,860	1,212,974	- 0.2
Regional:					
Domestic	290,898	291,330	582,228	574,888	1.3
International	129	131	260	2,589	- 90.0
Transborder	15,139	14,613	29,752	22,882	30.0
Total - Regional	306,166	306,074	612,240	600,359	2.0
Commercial:					
Domestic	891,747	892,595	1,784,342	1,775,068	0.5
Transborder	19,970	18,788	38,758	38,265	1.3
Total - Commercial	911,717	911,383	1,823,100	1,813,333	0.5
Non-Commercial:					
General Aviation	1,064	1,030	2,094	2,077	0.8
Military	325	310	635	560	13.4
Total - Non-Commercial	1,389	1,340	2,729	2,637	3.5
Grand Total - Passengers	913,106	912,723	1,825,829	1,815,970	0.5

## Metropolitan Washington Airports Authority Ronald Reagan Washington National Airport Monthly Air Traffic Summary Report June 2014

Description	Enplaned	Deplaned	Total	Year Ago	% Change
Cargo - Tonnes					
Mail:					
Domestic	49	6	55	0	82,629.3
International	0	0	0	0	0.0
Transborder	0	0	0	0	0.0
Total - Mail:	49	6	55	0	82,629.3
Freight + Express:					
Domestic	56	77	133	209	- 36.3
International	0	0	0	0	0.0
Transborder	0	0	0	0	- 72.7
Total - Freight + Express:	56	77	133	209	- 36.3
Mail Plus Freight + Express					
Domestic	105	83	188	209	- 9.9
Transborder	0	0	0	0	- 72.7
Grand Total - Cargo	105	83	188	209	- 9.9

## Metropolitan Washington Airports Authority Ronald Reagan Washington National Airport Monthly Air Traffic Summary Report

January 2014 - June 2014

Description	Enplaned	Deplaned	Total	Year Ago	% Change
Aircraft Operations					
Commercial:					
Air Carrier:					
Domestic			58,732	62,476	- 6.0
International			188	170	10.6
Transborder			0	1,089	- 100.0
Total - Air Carrier			58,920	63,735	- 7.6
Regional:					
Domestic			73,876	75,139	- 1.7
International			162	233	- 30.5
Transborder			4,229	3,640	16.2
Total - Regional			78,267	79,012	- 0.9
Commercial:					
Domestic			132,608	137,615	- 3.6
Transborder			4,579	5,132	- 10.8
Total - Commercial			137,187	142,747	- 3.9
Non-Commercial:					
General Aviation			2,233	2,856	- 21.8
Military			1,203	953	26.2
Total - Non-Commercial			3,436	3,809	- 9.8
				-	
Grand Total - Aircraft Operations			140,623	146,556	- 4.0
Passengers					
Commercial:					
Air Canier Domestic:					
Scheduled	3,275,216	3,302,224	6,577,440	6,769,730	- 2.8
Chartered	0	0	0	0	0.0
Total - Domestic Air Carrier	3,275,216	3,302,224	6,577,440	6,769,730	- 2.8
Air Carrier International:					
Scheduled	8,901	7,955	16,856	15,935	5.8
Chartered	0,901	7,955	0	13,935	0.0
Total - International Air Carrier	8,901	7,955	16,856	15,935	5.8
	0,001	1,000	10,000	10,000	0.0
Air Carrier Transborder:			0	50 700	100.0
Scheduled	0	0	0	50,703	- 100.0
Chartered	0	0	0	0	0.0
Total - Transborder Air Carrier	0	0	0	50,703	- 100.0
Total - Air Carrier	3,284,117	3,310,179	6,594,296	6,836,368	- 3.5
Regional:	1 070 450	1 00 1 501	0.000.010	0 000 550	
Domestic	1,673,458	1,694,561	3,368,019	3,203,553	5.1
International	4,877	4,766	9,643	14,463	- 33.3
Transborder	86,290	81,316	167,606	121,341	38.1
Total - Regional	1,764,625	1,780,643	3,545,268	3,339,357	6.2
Commercial:	4 0 4 0 6 7 4	4 000 705	0.045 450	0.070.000	0.0
Domestic Transborder	4,948,674 100,068	4,996,785	9,945,459	9,973,283	- 0.3
Total - Commercial	5,048,742	94,037 5,090,822	194,105 10,139,564	202,442 10,175,725	- 4.1 - 0.4
	5,010,71%	0,000,022	10,100,004	10,170,720	- 0.4
Non-Commercial:			o 404	~ ~	
General Aviation	4,801	4,693	9,494	7,944	19.5
Military Total - Non-Commercial	2,077 6,878	2,032	4,109 13,603	4,245 12,189	- 3.2 11.6
		6,725			
Grand Total - Passengers	5,055,620	5,097,547	10,153,167	10,187,914	- 0.3

## Metropolitan Washington Airports Authority Ronald Reagan Washington National Airport Monthly Air Traffic Summary Report January 2014 - June 2014

Description	Enplaned	Deplaned	Total	Year Ago	% Change
Cargo - Tonnes					
Mail:					
Domestic	168	18	185	1	12,648.9
International	0	0	0	0	0.0
Transborder	0	0	0	0	0.0
Total - Mail:	168	18	185	1	12,648.9
Freight + Express:					
Domestic	501	365	866	1,058	- 18.1
International	0	0	0	0	0.0
Transborder	0	0	1	1	- 41.5
Total - Freight + Express:	502	365	867	1,059	- 18.1
Mail Plus Freight + Express					
Domestic	669	383	1,052	1,060	- 0.7
Transborder	0	0	1	1	- 41.5
Grand Total - Cargo	669	383	1,052	1,060	- 0.8

## Metropolitan Washington Airports Authority Ronald Reagan Washington National Airport Monthly Air Traffic Summary Report

July 2013 - June 2014

Description	Enplaned	Deplaned	Total	Year Ago	% Ch	nange
Aircraft Operations						
Commercial:						
Air Carrier:						
Domestic			119,456	124,925	-	4.4
International			352	338		4.1
Transborder			19	2,423	-	99.2
Total - Air Carrier			119,827	127,686	-	6.2
Regional:						
Domestic			150,935	148,296		1.8
International			335	412	-	18.7
Transborder			8,581	8,255		3.9
Total - Regional			159,851	156,963		1.8
Commercial:						
Domestic			270,391	273,221	-	1.0
Transborder			9,287	11,428	-	18.7
Total - Commercial			279,678	284,649	-	1.7
Non-Commercial:						
General Aviation			4,434	5,869	-	24.5
Military			2.603	1,483		75.5
Total - Non-Commercial			7,037	7,352		4.3
			,			
Grand Total - Aircraft Operations			286,715	292,001	-	1.8
Passengers						
Commercial:						
Air Carrier Domestic:						
Scheduled	6,622,991	6,615,681	13,238,672	13,613,367	-	2.8
Chartered	0	0	0	0		0.0
Total - Domestic Air Carrier	6,622,991	6,615,681	13,238,672	13,613,367		2.8
Air Carrier International:						
Scheduled	16,626	15,474	32,100	32,852	-	2.3
Chartered	0	0	0	0		0.0
Total - International Air Carrier	16,626	15,474	32,100	32,852	-	2.3
Air Canier Transborder:						
Scheduled	440	645	1,085	115,095	-	99.1
Chartered	0	0	0	0		0.0
Total - Transborder Air Carrier	440	645	1,085	115,095	-	99.1
Total - Air Carrier	6,640,057	6,631,800	13,271,857	13,761,314	-	3.6
Regional:						
Domestic	3,355,143	3,368,262	6,723,405	6,375,492		5.5
International	10,055	10,168	20,223	25,698	-	21.3
Transborder	172,189	168,836	341,025	242,362		40.7
Total - Regional	3,537,387	3,547,266	7,084,653	6,643,552		6.6
Commercial:						
Domestic	9,978,134	9,983,943	19,962,077	19,988,859	-	0.1
Transborder	199,310	195,123	394,433	416,007	-	5.2
Total - Commercial	10,177,444	10,179,066	20,356,510	20,404,866	-	0.2
Non-Commercial:						
General Aviation	8,358	8,142	16,500	13,805		19.5
Military	3,698	3,630	7,328	8,823	-	16.9
	12.056	11 779	23,828	22,628		5.3
Total - Non-Commercial	12,056	11,772	20,020	22,020		

## Metropolitan Washington Airports Authority Ronald Reagan Washington National Airport Monthly Air Traffic Summary Report

July 2013 - June 2014

Description	Enplaned	Deplaned	Total	Year Ago	% Change
Cargo - Tonnes					
Mail:					
Domestic	197	42	240	6	3,737.2
International	0	0	0	0	0.0
Transborder	0	0	0	0	- 100.0
Total - Mail:	197	42	240	6	3,723.4
Freight + Express:					
Domestic	916	737	1,653	4,160	- 60.3
International	0	0	0	0	943.5
Transborder	1	1	1	1	- 0.9
Total - Freight + Express:	917	737	1,655	4,162	- 60.2
Mail Plus Freight + Express					
Domestic	1,114	779	1,893	4,166	- 54.6
Transborder	1	1	1	1	4.5
Grand Total - Cargo	1,115	780	1,894	4,168	- 54.5

## Metropolitan Washington Airports Authority Washington Dulles International Airport Monthly Air Traffic Summary Report June 2014

Description	Enplaned	Deplaned	Total	Year Ago	% Change
Aircraft Operations					
Commercial:					
Air Carrier:					
Domestic			6,010	6,540	- 8.1
International			3,274	3,202	2.2
Transborder			0	0	0.0
Total - Air Carrier			9,284	9,742	- 4.7
Regional:					
Domestic			11,522	12,379	- 6.9
International			140	0	100.0
Transborder			788	837	- 5.9
Total - Regional			12,450	13,216	- 5.8
Commercial:					
Domestic			17,532	18,919	- 7.3
International			4,202	4,039	4.0
Total - Commercial			21,734	22,958	- 5.3
Non-Commercial:					
General Aviation			3,786	3,771	0.4
Military			55	86	- 36.0
Total - Non-Commercial			3,841	3,857	- 0.4
Grand Total - Aircraft Operations			25,575	26,815	- 4.6
			20,010	20,010	
Passengers					
Commercial:					
Air Carrier Domestic:					
Scheduled	393,646	399,900	793,546	842,795	- 5.8
Chartered	781	943	1,724	956	80.3
Total - Domestic Air Carrier	394,427	400,843	795,270	843,751	- 5.7
Air Carrier International:					
Scheduled	342,333	314,125	656,458	645,613	1.7
Chartered	482	460	942	1,084	- 13.1
Total - International Air Carrier	342,815	314,585	657,400	646,697	1.7
Air Carrier Transborder:					
Scheduled	0	0	0	0	0.0
Chartered	0	0	0	0	0.0
Total - Transborder Air Carrier	0	0	0	0	0.0
Total - Air Carrier	737,242	715,428	1,452,670	1,490,448	- 2.5
Regional:					
Domestic	245,161	240,385	485,546	519,127	- 6.5
International	4,232	3,283	7,515	0	100.0
Transborder	16,055	16,873	32,928	39,337	- 16.3
Total - Regional	265,448	260,541	525,989	558,464	- 5.8
Commercial:					
Domestic	639,588	641,228	1,280,816	1,362,878	- 6.0
International	363,102	334,741	697,843	686,034	1.7
Total - Commercial	1,002,690	975,969	1,978,659	2,048,912	- 3.4
Non-Commercial:					
General Aviation	7,063	6,654	13,717	13,316	3.0
Military	0	0	0	0	0.0
Total - Non-Commercial	7,063	6,654	13,717	13,316	3.0
Grand Total - Passengers	1,009,753	982,623	1,992,376	2,062,228	- 3.4

### Metropolitan Washington Airports Authority Washington Dulles International Airport Monthly Air Traffic Summary Report June 2014

Description	Enplaned	Deplaned	Total	Year Ago	% Change
Cargo - Tonnes					
Mail:					
Domestic	146	294	439	368	19.3
International	158	29	187	284	- 34.0
Total - Mail:	304	323	626	652	- 3.9
Freight + Express:					
Domestic	3,591	3,182	6,773	7,522	- 10.0
International	6,009	9,067	15,076	12,967	16.3
Total - Freight + Express:	9,600	12,249	21,849	20,489	6.6
Mail Plus Freight + Express					
Domestic	3,736	3,476	7,212	7,890	- 8.6
International	6,167	9,096	15,263	13,251	15.2
Grand Total - Cargo	9,904	12,572	22,475	21,141	6.3

## Metropolitan Washington Airports Authority Washington Dulles International Airport Monthly Air Traffic Summary Report

January 2014 - June 2014

Total - Air Carrier         50.950         53.757           Regional:	cription	Enplaned	Deplaned	Total	Year Ago	% Change
Air Carrier:       33,295       36,154         International       17,595       17,594         Transborder       50,950       53,757         Regional:       50,950       53,757         Domestic       67,864       71,977         International       33,00       0         Transborder       4,316       4,996         Total - Air Carrier       72,010       76,973         Commercial:       100,659       108,131         International       22,301       22,599         Total - Commercial:       20,133       21,165         Mitray       312       467         Total - Non-Commercial       20,445       21,632         Grand Total - Aircraft Operations       143,405       152,362         Passengers         Commercial:       2,050,130       2,083,144       4,143,274       4,375,667         Charter do       3,656       3,484       7,306       10,151         Total - Non-Commercial       1,589,924       1,586,643       3,186,567       3,106,569         Contractal:       2,477       2,350       4,827       6,554         Contractal:       1,589,924       1,586,643       3,191,394       <	craft Operations					
Domestic         33,295         36,154           intensional         17,655         17,594           Tanaborder         50,850         53,757           Regional         67,364         71,977           Intensional         330         0           Tanaborder         4,316         4,996           Tanaborder         4,316         4,996           Tanaborder         22,301         22,391           Commercial         122,960         130,300           Non Commercial         20,133         21,165           Milary         312         467           Total - Commercial         20,445         21,832           Grand Total - Aircraft Operations         143,405         152,362           Passengers         Connercial         20,445         21,832           Grand Total - Aircraft Operations         143,405         152,362           Passengers         Connercial         2,050,130         2,080,144         4,143,274         4,375,687           Contered         2,657         2,086,43         3,186,567         3,106,869         10,151           Total - Non-Commercial         1,589,924         1,586,643         3,186,567         3,106,869         1313,423	mercial:					
International         17,655         17,594           Transborder         0         9           Total - Air Cartier         50,850         53,757           Regional:         67,364         71,977           International         330         0           Transborder         4,316         4,996           Total - Regional         72,010         76,973           Commercial:         0         22,301         22,699           Dortestic         100,659         108,131         International         22,301         22,699           Total - Commercial         20,133         21,165         Miltary         312         467           Total - Conformercial         20,133         21,165         21,632         30,730           Non-Commercial         20,145         21,632         30,730         Non-Commercial         20,145         21,632           General Aviation         20,133         21,165         Miltary         312         467           Total - Non-Commercial         20,415         21,632         30,757         10,554           Conteretal         2,050,130         2,083,144         4,143,274         4,375,687           Contercial         3,664         7,306	ir Carrier:					
International         17,655         17,594           Transborder         0         9           Total - Air Cartier         50,850         53,757           Regional:         67,364         71,977           International         330         0           Transborder         4,316         4,996           Total - Regional         72,010         76,973           Commercial:         0         22,301         22,699           Dortestic         100,659         108,131         International         22,301         22,699           Total - Commercial         20,133         21,165         Miltary         312         467           Total - Conformercial         20,133         21,165         21,632         30,730           Non-Commercial         20,145         21,632         30,730         Non-Commercial         20,145         21,632           General Aviation         20,133         21,165         Miltary         312         467           Total - Non-Commercial         20,415         21,632         30,757         10,554           Conteretal         2,050,130         2,083,144         4,143,274         4,375,687           Contercial         3,664         7,306	Domestic			33,295	36,154	- 7.9
Trasborder         0         9           Total - Air Carrier         50,950         53,757           Regional:         -         -           Dornestic         67,364         71,977           International         330         0           Transborder         4,316         4,996           Total - Regional         72,010         76,973           Commercial:         -         -           Dornestic         100,669         108,131           International         22,201         22,999           Total - Commercial         122,960         130,730           Non Commercial         20,133         21,165           Miltary         312         467           Total - Aircraft Operations         143,405         152,362           Passengers         -         -         -           Connercial:         -         -         -           Air Canter Domestic:         -         -         -           Scheduled         2,050,130         2,093,144         4,143,274         4,375,687           Chartered         3,668         3,648         7,306         10,161           Total - Aircraft Operations         -         -	International					0.3
Regional:         67.364         71,977           International         330         0           Transborder         4.316         4.996           Total - Regional         72,010         76,973           Commercial:         100,669         108,131           Domestic         100,669         108,131           International         22,201         22,999           Total - Commercial         122,960         130,730           Non-Commercial         20,133         21,165           Military         312         467           Total - Non-Commercial         20,445         21,632           Grand Total - Aircraft Operations         143,405         152,362           Passengers         Commercial:         312         4,375,687           Chartered         3,658         3,648         7,306         4,385,683           Ar Carker International         Scheduled         1,590,924         1,580,643         3,196,567         3,106,869           Chartered         2,477         2,350         4,827         6,554         Total - None Ait Carrier         1,02,401         1,580,983         3,113,423         Total - None Ait Carrier         3,156,867         3,140,869         -         - <td< td=""><td></td><td></td><td></td><td></td><td></td><td>- 100.0</td></td<>						- 100.0
Domestic         67,364         71,977           International         330         0           Tansborder         4,316         4,996           Total - Regional         72,010         76,973           Commercial:         100,659         108,131           International         22,301         22,599           Total - Commercial         20,133         21,165           Miltary         312         467           Total - Commercial         20,445         21,632           Grand Total - Aircraft Operations         143,405         152,362           Passengers         2,050,130         2,093,144         4,143,274         4,375,687           Charter Domestic:         Scheduled         2,096,792         4,150,580         4,386,838           Air Camber International:         Scheduled         1,599,924         1,586,643         3,186,567         3,106,869           Chartered         2,477         2,360         4,827         6,554         101,151           Total - International:         Scheduled         1,599,924         1,586,643         3,186,567         3,106,869           Chartered         0         0         0         355         101,151         1,599,924         1,586,643<	otal - Air Carrier			50,950	53,757	- 5.2
International         330         0           Total - Regional         72,010         76.973           Commercial:         100,659         108,131           International         22,301         22,599           Total - Commercial         122,960         130,730           Non Commercial         20,133         2,1,165           Miltary         312         467           Total - Avistoin         20,445         21,832           Grand Total - Aircraft Operations         143,405         152,362           Passengers         Commercial:	egional:					
Tansborder         4,316         4,996           Total - Regional         72,010         76,973           Commercial         100,659         108,131           International         22,301         22,599           Total - Commercial         122,960         130,730           Non Commercial         20,133         21,165           Miltary         312         467           Total - Non-Commercial         20,445         21,632           Grand Total - Aircraft Operations         143,405         152,362           Passengers         2053,788         2,093,144         4,143,274         4,375,687           Chartered         3,658         3,648         7,306         10,151           Total - Domestic:         2,053,788         2,096,792         4,150,580         4,385,683           Ar Cartier International:         Scheduled         1,599,924         1,586,643         3,186,567         3,106,869           Chartered         1,599,924         1,586,643         3,191,394         3,113,423           Ar Cartier International:         Scheduled         0         0         0         355           Total - Nerderier         1,602,401         1,588,643         3,191,394         3,113,423	Domestic			67,364	71,977	- 6.4
Total - Regional         72,010         76,973           Commercial:         100,669         100,659         108,131           International         22,301         22,599           Total - Commercial:         122,960         130,730           Non Commercial:         20,133         21,165           Milkary         312         467           Total - Non-Commercial:         20,445         21,632           Grand Total - Aircraft Operations         143,405         152,362           Passengers         Commercial:         143,405         152,362           Chartered         3,658         3,648         7,306         10,151           Total - Domestic:         2,050,130         2,093,144         4,143,274         4,375,687           Chartered         3,658         3,648         7,306         10,151           Total - Domestic:         2,050,738         2,096,792         4,150,580         4,385,838           Air Carrier         1,599,924         1,586,643         3,196,567         3,106,869           Chartered         2,477         2,350         4,827         6,554           Total - International Air Carrier         1,602,401         1,588,9393         3,191,394         3,113,423	International			330	0	100.0
Total - Regional         72,010         76,973           Cornmercial:         100,669         100,659         108,131           International         22,301         22,599           Total - Commercial:         122,960         130,730           Non Commercial:         20,133         21,165           Miltary         312         467           Total - Non Commercial:         20,445         21,632           Grand Total - Aircraft Operations         143,405         152,362           Passengers         20,613         2,093,144         4,143,274         4,375,687           Charter Domestic:         3,658         3,648         7,306         10,151           Total - Domestic Air Carrier         2,050,130         2,098,144         4,143,274         4,375,687           Chartered         3,658         3,648         7,306         10,151         10,151           Total - Domestic Air Carrier         2,050,788         2,096,792         4,150,580         4,385,838           Air Carrier Tharsborder         2,477         2,350         4,827         6,554           Total - International Air Carrier         1,602,401         1,588,933         3,191,394         3,113,423           Are Carrier Tharsborder         0	Transborder			4,316	4,996	- 13.6
Domestic         100,659         108,131           International         22,301         22,599           Non-Commercial         20,133         21,165           Military         312         467           Total - Commercial         20,445         21,632           Grand Total - Aircraft Operations         143,405         152,362           Passengers         commercial:         143,405         152,362           Air Cartier Domestic:         2,053,788         2,096,792         4,150,580         4,385,638           Air Cartier International:         Scheduled         1,599,924         1,586,643         3,186,567         3,106,669           Chartered         2,477         2,350         4,827         6,554           Total - Nerred         2,477         2,350         4,827         6,554           Total - Nerred         0         0         0         0         0           Air Cartier Transborder:         -         5cheduled         0         0         0         0           Scheduled         0         0         0         0         3,55         -         -           Total - Nerred         3,656,189         3,685,785         7,341,974         7,499,616 <td< td=""><td>otal - Regional</td><td></td><td></td><td></td><td>76,973</td><td>- 6.4</td></td<>	otal - Regional				76,973	- 6.4
International         22,301         22,599           Total - Commercial         20,133         21,165           Military         312         467           Total - Non-Commercial         20,445         21,632           Grand Total - Aircraft Operations         143,405         152,362           Passengers         143,405         152,362           Commercial:         Ar Carrier Domestic:         Scheduled         2,050,130         2,093,144         4,143,274         4,375,687           Charterod         3,658         3,648         7,306         10,151         10,151           Total - Domestic:         Scheduled         2,053,788         2,096,792         4,150,580         4,385,838           Air Carrier International:         Scheduled         1,599,924         1,568,643         3,186,567         3,106,669           Chartered         2,477         2,350         4,827         6,554           Total - International Air Carrier         1,602,401         1,568,993         3,191,394         3,113,423           Air Carrier Transborder:         0         0         0         0         0         0           Scheduled         1,392,565         1,383,433         2,775,998         2,921,088         1 <td>mercial:</td> <td></td> <td></td> <td></td> <td></td> <td></td>	mercial:					
Total - Commercial         122,960         130,730           Non-Commercial         20,133         21,165           General Aviation         312         467           Total - Non-Commercial         20,445         21,632           Grand Total - Aircraft Operations         143,405         152,362           Passengers         Commercial:         152,362           Air Carrier Domestic:         Scheduled         2,050,130         2,093,144         4,143,274         4,375,687           Chartered         3,658         3,648         7,306         10,151         10,151           Total - Domestic Air Carrier         2,053,788         2,096,792         4,150,580         4,385,838           Air Carrier International:         Scheduled         1,599,924         1,586,643         3,196,567         3,106,869           Chartered         2,477         2,350         4,827         6,554         1,134,23           Air Carrier Transborder:         Scheduled         0         0         0         0           Scheduled         0         0         0         355         -           Total - International Air Carrier         3,656,189         3,685,785         7,341,974         7,499,616           Regional:	omestic			100,659	108,131	- 6.9
Non-Commercial:         20,133         21,165           Military         312         467           Total - Non-Commercial         20,445         21,632           Grand Total - Aircraft Operations         143,405         152,362           Passengers         20,133         21,165           Commercial:         Air Carrier Domestic:         Scheduled         2,050,130         2,093,144         4,143,274         4,375,687           Chartered         3,658         3,648         7,306         10,151         Total - Domestic:           Scheduled         2,053,788         2,096,792         4,150,580         4,385,838           Air Carrier International:         Scheduled         1,599,924         1,586,643         3,186,567         3,106,869           Chartered         2,477         2,350         4,827         6,554         Total - International:           Scheduled         1,602,401         1,588,993         3,191,394         3,113,423           Air Carrier Transborder:         Scheduled         0         0         0         355           Total - Nar Carrier         3,656,189         3,685,785         7,341,974         7,499,616           Regional:         0         0         0         355 <td< td=""><td>ternational</td><td></td><td></td><td>22,301</td><td>22,599</td><td>- 1.3</td></td<>	ternational			22,301	22,599	- 1.3
General Aviation         20,133         21,165           Military         312         467           Total - Non-Commercial         20,445         21,632           Grand Total - Aircraft Operations         143,405         152,362           Passengers         Commercial         4,375,687         4,375,687           Air Carrier Domestic:         Scheduled         2,050,130         2,093,144         4,143,274         4,375,687           Total - Domestic Air Carrier         2,053,788         2,096,792         4,150,580         4,385,638           Air Carrier International:         Scheduled         1,599,924         1,586,643         3,186,567         3,106,869           Chartered         2,477         2,350         4,827         6,654           Total - International Air Carrier         1,602,401         1,588,993         3,191,394         3,113,423           Air Carrier Transborder.         Scheduled         0         0         0         355           Total - International Air Carrier         1,602,401         1,588,993         3,191,394         3,113,423           Air Carrier Transborder.         0         0         0         0         355         -           Total - Intenational         1,392,565         1,383,433 <td>- Commercial</td> <td></td> <td></td> <td>122,960</td> <td>130,730</td> <td>- 5.9</td>	- Commercial			122,960	130,730	- 5.9
Military         312         467           Total - Non-Commercial         20,445         21,632           Grand Total - Aircraft Operations         143,405         152,362           Passengers         Commercial:         Air Carrier Domestic:         Scheduled         2,050,130         2,093,144         4,143,274         4,375,687           Chartered         3,658         3,648         7,306         10,151         Total - Domestic Air Carrier         2,053,788         2,096,792         4,150,580         4,385,838           Air Carrier International:         Scheduled         1,599,924         1,586,643         3,186,567         3,106,869           Chartered         2,477         2,350         4,827         6,554           Total - International Air Carrier         1,602,401         1,588,993         3,191,394         3,113,423           Air Carrier Transborder:         Scheduled         0         0         0         0           Scheduled         0         0         0         355         -           Total - International Air Carrier         3,656,189         3,685,785         7,341,974         7,499,616           Regional:         1,392,565         1,383,433         2,775,998         2,921,088         -	-Commercial:					
Military         312         467           Total - Non-Commercial         20,445         21,632           Grand Total - Aircraft Operations         143,405         152,362           Passengers           Commercial:         Air Carrier Domestic:         5           Air Carrier Domestic:         2,050,130         2,093,144         4,143,274         4,375,687           Chartered         3,658         3,648         7,306         10,151           Total - Domestic Air Carrier         2,053,788         2,096,792         4,150,580         4,385,838           Air Carrier International:         Scheduled         1,599,924         1,586,643         3,186,567         3,106,869           Chartered         2,477         2,350         4,827         6,554           Total - International Air Carrier         1,602,401         1,588,993         3,191,394         3,113,423           Air Carrier Transborder:         Scheduled         0         0         0         0           Scheduled         0         0         0         0         355         -           Total - International         1,302,565         1,383,433         2,775,998         2,921,088         -           Regional:         1,392,565	eneral Aviation			20.133	21.165	- 4.9
Total - Non-Commercial         20,445         21,632           Grand Total - Aircraft Operations         143,405         152,362           Passengers         Commercial         Xir Carrier Domestic:         Scheduled         2,050,130         2,093,144         4,143,274         4,375,687           Chattered         3,658         3,648         7,306         10,151         Total - Domestic Air Carrier         2,053,788         2,096,792         4,150,580         4,385,838           Air Carrier International:         Scheduled         1,599,924         1,586,643         3,186,567         3,106,869           Chattered         2,477         2,350         4,827         6,554           Total - International Air Carrier         1,602,401         1,588,993         3,191,394         3,113,423           Air Carrier Transborder:         Scheduled         0         0         0         0           Scheduled         0         0         0         3,55         -           Total - International Air Carrier         3,656,189         3,685,785         7,341,974         7,499,616           Regional:         Domestic         1,392,565         1,383,433         2,775,998         2,921,088           International         10,809         7,014						- 33.2
Grand Total - Aircraft Operations         143,405         152,362           Passengers Commercial:         Passengers           Air Canier Domestic: Scheduled         2,050,130         2,093,144         4,143,274         4,375,687           Chartered         3,6563         3,648         7,306         10,151           Total - Domestic Air Carrier         2,053,788         2,096,792         4,150,580         4,385,838           Air Carrier International: Scheduled         1,599,924         1,586,643         3,186,567         3,106,869           Chartered         2,477         2,350         4,827         6,654           Total - International Air Carrier         1,602,401         1,588,993         3,191,394         3,113,423           Air Carrier Transborder:         Scheduled         0         0         0         0           Scheduled         0         0         0         3,555         -           Total - International         1,392,565         1,383,433         2,775,998         2,921,088           International         10,809         7,014         17,823         0           Total - Air Carrier         3,446,353         3,480,618         203,100           Total - Regional         1,492,554         1,490,885	•					- 5.5
Passengers           Commercial:           Air Carrier Domestic::           Scheduled         2,050,130         2,093,144         4,143,274         4,375,687           Chartered         3,658         3,648         7,306         10,151           Total - Domestic Air Carrier         2,053,788         2,096,792         4,150,580         4,385,838           Air Carrier         2,053,788         2,096,792         4,150,580         4,385,838           Air Carrier International:         Scheduled         1,599,924         1,586,643         3,186,567         3,106,869           Chartered         2,477         2,350         4,827         6,554           Total - International Air Carrier         1,602,401         1,588,993         3,191,394         3,113,423           Air Carrier Transborder:         Scheduled         0         0         0         0           Scheduled         0         0         0         3,555         -         7,341,974         7,499,616           Total - Transborder Air Carrier         3,656,189         3,685,785         7,341,974         7,499,616           Regional:         1         1,392,565         1,383,433         2,775,998         2,921,088           Intemational					-	
Commercial: Air Camier Domestic: Scheduled 2,050,130 2,093,144 4,143,274 4,375,687 Chartered 3,658 3,648 7,306 10,151 Total - Domestic Air Carrier 2,053,788 2,096,792 4,150,580 4,385,838 Air Carrier International: Scheduled 1,599,924 1,586,643 3,186,567 3,106,869 Chartered 2,477 2,350 4,827 6,554 Total - International Air Carrier 1,602,401 1,588,993 3,191,394 3,113,423 Air Carrier Transborder: Scheduled 0 0 0 0 0 0 0 Chartered 0 0 0 0 0 0 Chartered 0 0 0 0 0 0 Chartered 0 0 0 0 0 355 Total - Transborder Air Carrier 3,656,189 3,685,785 7,341,974 7,499,616 Regional: Domestic 1,392,565 1,383,433 2,775,998 2,921,088 International 10,809 7,014 17,823 0 Transborder 89,180 100,438 189,618 203,100 Transborder 89,180 100,438 189,618 203,100 Total - Regional 1,492,554 1,490,885 2,983,439 3,124,188 Commercial: Domestic 3,446,353 3,480,225 6,926,578 7,306,926 International 1,702,390 1,696,445 3,398,835 3,316,878 Total - Commercial: Domestic 3,446,353 3,480,225 6,926,578 7,306,926 International 1,702,390 1,696,445 3,398,835 3,316,878 Total - Commercial: Domestic 3,446,353 3,480,225 6,926,578 7,306,926 International 1,702,390 1,696,445 3,398,835 3,316,878 Total - Commercial: Domestic 3,446,353 3,480,225 6,926,578 7,306,926 International 1,702,390 1,696,445 3,398,835 3,316,878 Total - Commercial: Domestic 3,446,353 3,480,225 6,926,578 7,306,926 International 1,702,390 1,696,445 3,398,835 3,316,878 Total - Commercial: Domestic 3,446,353 3,480,225 6,926,578 7,306,926 International 1,702,390 1,696,445 3,398,835 3,316,878 Total - Commercial: Domestic 3,446,353 3,480,225 6,926,578 7,306,926 International 1,702,390 1,696,445 3,398,835 3,316,878 Total - Commercial: Commer	nd Total - Aircraft Operations			143,405	152,302	- 5.9
Air Carrier Domestic:       Scheduled       2,050,130       2,093,144       4,143,274       4,375,687         Chartered       3,658       3,648       7,306       10,151         Total - Domestic Air Carrier       2,053,788       2,096,792       4,150,580       4,385,838         Air Carrier International:       Scheduled       1,599,924       1,586,643       3,186,567       3,106,869         Chartered       2,477       2,350       4,827       6,554         Total - International Air Carrier       1,602,401       1,588,993       3,191,394       3,113,423         Air Carrier Transborder:       Scheduled       0       0       0       0         Scheduled       0       0       0       0       0         Air Carrier Transborder:       Scheduled       0       0       0       0         Scheduled       0       0       0       0       0       0         Chartered       0       0       0       0       355       -         Total - Air Carrier       3,656,189       3,685,785       7,341,974       7,499,616         Regional:       1       10,809       7,014       17,823       0         Transborder       89,180 <td>sengers</td> <td></td> <td></td> <td></td> <td></td> <td></td>	sengers					
Scheduled2,050,1302,093,1444,143,2744,375,687Chartered3,6583,6487,30610,151Total - Domestic Air Carrier2,053,7882,096,7924,150,5804,385,838Air Carrier International: </td <td>mercial:</td> <td></td> <td></td> <td></td> <td></td> <td></td>	mercial:					
Chartered         3,658         3,648         7,306         10,151           Total - Domestic Air Carrier         2,053,788         2,096,792         4,150,580         4,385,838           Air Carrier International:         Scheduled         1,599,924         1,586,643         3,186,567         3,106,869           Chartered         2,477         2,350         4,827         6,554           Total - International Air Carrier         1,602,401         1,588,993         3,191,394         3,113,423           Air Carrier Transborder:         Scheduled         0         0         0         0           Scheduled         0         0         0         0         0           Chartered         0         0         0         0         0           Scheduled         0         0         0         0         0           Scheduled         0         0         0         0         0           Scheduled         0         0         0         0         0           Total - Karrier         3,656,189         3,685,785         7,341,974         7,499,616           Regional:         1,392,565         1,383,433         2,775,998         2,921,088         11,191,17823         0 </td <td>ir Carrier Domestic:</td> <td></td> <td></td> <td></td> <td></td> <td></td>	ir Carrier Domestic:					
Total - Domestic Air Carrier         2,053,788         2,096,792         4,150,580         4,385,838           Air Carrier International:         Scheduled         1,599,924         1,586,643         3,186,567         3,106,869           Chartered         2,477         2,350         4,827         6,554           Total - International Air Carrier         1,602,401         1,588,993         3,191,394         3,113,423           Air Carrier Transborder:         Scheduled         0         0         0         0         0           Scheduled         0         0         0         0         0         0         0           Scheduled         0         0         0         0         0         0         0           Chartered         0         0         0         355         -         7         7,499,616           Regional:         Domestic         1,392,565         1,383,433         2,775,998         2,921,088           International         10,809         7,014         17,823         0         0           Transborder         89,180         100,438         189,618         203,100         1           Total - Regional         1,492,554         1,490,885         2,983,439 <td>Scheduled</td> <td>2,050,130</td> <td>2,093,144</td> <td>4,143,274</td> <td>4,375,687</td> <td>- 5.3</td>	Scheduled	2,050,130	2,093,144	4,143,274	4,375,687	- 5.3
Air Carrier International:         Scheduled       1,599,924       1,586,643       3,186,567       3,106,869         Chartered       2,477       2,350       4,827       6,554         Total - International Air Carrier       1,602,401       1,588,993       3,191,394       3,113,423         Air Carrier Transborder:       Scheduled       0       0       0       0         Scheduled       0       0       0       0       0         Chartered       0       0       0       355       -         Total - Transborder Air Carrier       0       0       0       355       -         Total - Air Carrier       3,656,189       3,685,785       7,341,974       7,499,616         Regional:	Chartered	3,658	3,648	7,306	10,151	- 28.0
Scheduled         1,599,924         1,586,643         3,186,567         3,106,869           Chartered         2,477         2,350         4,827         6,554           Total - International Air Carrier         1,602,401         1,588,993         3,191,394         3,113,423           Air Carrier Transborder:	otal - Domestic Air Carrier	2,053,788	2,096,792	4,150,580	4,385,838	- 5.4
Scheduled         1,599,924         1,586,643         3,186,567         3,106,869           Chartered         2,477         2,350         4,827         6,554           Total - International Air Carrier         1,602,401         1,588,993         3,113,394         3,113,423           Air Carrier Transborder:	ir Carrier International:					
Total - International Air Carrier         1,602,401         1,588,993         3,191,394         3,113,423           Air Camier Transborder.         Scheduled         0         355         -         -         0         0         0         355         -         -         0         0         0         355         -         -         0         0         0         355         -         -         0         0         0         355         -         -         0         0         355         -         -         0         0         355         -         -         0         0         355         -         -         0         0         355         -         -         0         0         0         1         1         368,785         7,341,974         7,499,616         1         -         0         1         0         1         0         1         0         1         0         1         0         1	Scheduled	1,599,924	1,586,643	3,186,567	3,106,869	2.6
Air Carrier Transborder:       Scheduled       0       0       0       0         Scheduled       0       0       0       355       -         Total - Transborder Air Carrier       0       0       0       355       -         Total - Air Carrier       3,656,189       3,685,785       7,341,974       7,499,616         Regional:       0       0       7,014       7,75,998       2,921,088         International       10,809       7,014       17,823       0         Transborder       89,180       100,438       189,618       203,100         Total - Regional       1,492,554       1,490,885       2,983,439       3,124,188         Commercial:       0       0       3,446,353       3,480,225       6,926,578       7,306,926         International       1,702,390       1,696,445       3,398,835       3,316,878         Total - Commercial:       0       5,148,743       5,176,670       10,325,413       10,623,804         Non-Commercial:       0       38,389       37,322       75,711       76,835         Military       158       158       316       677	Chartered	2,477	2,350	4,827	6,554	- 26.4
Scheduled         0         0         0         0           Chartered         0         0         0         355         -           Total - Transborder Air Carrier         0         0         0         355         -           Total - Air Carrier         3,656,189         3,685,785         7,341,974         7,499,616         -           Regional:	otal - International Air Carrier	1,602,401	1,588,993	3,191,394	3,113,423	2.5
Scheduled         0         0         0         0           Chartered         0         0         0         355         -           Total - Transborder Air Carrier         0         0         0         355         -           Total - Air Carrier         3,656,189         3,685,785         7,341,974         7,499,616         -           Regional:	ir Carrier Transborder					
Chartered         0         0         0         355         -           Total - Transborder Air Carrier         0         0         0         355         -           Total - Air Carrier         3,656,189         3,685,785         7,341,974         7,499,616           Regional:            7,014         17,823         0         0         0         0         355         -         1,383,433         2,775,998         2,921,088         0		0	0	0	0	0.0
Total - Transborder Air Carrier000355-Total - Air Carrier3,656,1893,685,7857,341,9747,499,616Regional:1,392,5651,383,4332,775,9982,921,088Domestic1,392,5651,383,4332,775,9982,921,088International10,8097,01417,8230Transborder89,180100,438189,618203,100Total - Regional1,492,5541,490,8852,983,4393,124,188Commercial:03,446,3533,480,2256,926,5787,306,926International1,702,3901,696,4453,398,8353,316,878Total - Commercial:5,148,7435,176,67010,325,41310,623,804Non-Commercial:38,38937,32275,71176,835Military158158316677						- 100.0
Total - Air Carrier3,656,1893,685,7857,341,9747,499,616Regional:Domestic1,392,5651,383,4332,775,9982,921,088International10,8097,01417,8230Transborder89,180100,438189,618203,100Total - Regional1,492,5541,490,8852,983,4393,124,188Commercial: </td <td></td> <td></td> <td></td> <td></td> <td></td> <td>- 100.0</td>						- 100.0
Domestic1,392,5651,383,4332,775,9982,921,088International10,8097,01417,8230Transborder89,180100,438189,618203,100Total - Regional1,492,5541,490,8852,983,4393,124,188Commercial:Domestic3,446,3533,480,2256,926,5787,306,926International1,702,3901,696,4453,398,8353,316,878Total - Commercial5,148,7435,176,67010,325,41310,623,804Non-Commercial:General Aviation38,38937,32275,71176,835Military158158316677		3,656,189	3,685,785	7,341,974	7,499,616	- 2.1
International10,8097,01417,8230Transborder89,180100,438189,618203,100Total - Regional1,492,5541,490,8852,983,4393,124,188Commercial:03,446,3533,480,2256,926,5787,306,926International1,702,3901,696,4453,398,8353,316,878Total - Commercial5,148,7435,176,67010,325,41310,623,804Non-Commercial:38,38937,32275,71176,835Military158158316677	legional:					
International10,8097,01417,8230Transborder89,180100,438189,618203,100Total - Regional1,492,5541,490,8852,983,4393,124,188Commercial:03,446,3533,480,2256,926,5787,306,926International1,702,3901,696,4453,398,8353,316,878Total - Commercial5,148,7435,176,67010,325,41310,623,804Non-Commercial:38,38937,32275,71176,835Military158158316677	Domestic	1,392,565	1,383,433	2,775,998	2,921,088	- 5.0
Transborder       89,180       100,438       189,618       203,100         Total - Regional       1,492,554       1,490,885       2,983,439       3,124,188         Commercial:       Domestic       3,446,353       3,480,225       6,926,578       7,306,926         International       1,702,390       1,696,445       3,398,835       3,316,878         Total - Commercial       5,148,743       5,176,670       10,325,413       10,623,804         Non-Commercial:       General Aviation       38,389       37,322       75,711       76,835         Military       158       158       316       677						100.0
Total - Regional         1,492,554         1,490,885         2,983,439         3,124,188           Commercial:					203,100	- 6.6
Commercial:         3,446,353         3,480,225         6,926,578         7,306,926           International         1,702,390         1,696,445         3,398,835         3,316,878           Total - Commercial         5,148,743         5,176,670         10,325,413         10,623,804           Non-Commercial:         General Aviation         38,389         37,322         75,711         76,835           Military         158         158         316         677	otal - Regional				3,124,188	- 4.5
Domestic         3,446,353         3,480,225         6,926,578         7,306,926           International         1,702,390         1,696,445         3,398,835         3,316,878           Total - Commercial         5,148,743         5,176,670         10,325,413         10,623,804           Non-Commercial:         General Aviation           38,389         37,322         75,711         76,835           Military         158         158         316         677	-					
International         1,702,390         1,696,445         3,398,835         3,316,878           Total - Commercial         5,148,743         5,176,670         10,325,413         10,623,804           Non-Commercial:         General Aviation           Military         158         158         316         677		3,446,353	3,480,225	6,926,578	7,306,926	- 5.2
Total - Commercial         5,148,743         5,176,670         10,325,413         10,623,804           Non-Commercial:	nternational		1,696,445		3,316,878	2.5
General Aviation         38,389         37,322         75,711         76,835           Military         158         158         316         677	l - Commercial	5,148,743	5,176,670	10,325,413	10,623,804	- 2.8
General Aviation         38,389         37,322         75,711         76,835           Military         158         158         316         677	Commercial:					
Military 158 158 316 677		38.389	37.322	75.711	76.835	- 1.5
						- 53.3
10tal - Non-Commercial 38,547 37,480 76,027 77,512	I - Non-Commercial	38,547	37,480	76,027	77,512	- 1.9
	nd Total - Passengers	5,187,290	5,214,150	10,401,440	10,701,316	- 2.8

## Metropolitan Washington Airports Authority Washington Dulles International Airport Monthly Air Traffic Summary Report January 2014 - June 2014

Description	Enplaned	Deplaned	Total	Year Ago	% Change
Cargo - Tonnes					
Mail:					
Domestic	1,173	2,333	3,507	2,533	38.4
International	1,193	318	1,511	1,001	51.0
Total - Mail:	2,366	2,652	5,018	3,534	42.0
Freight + Express:					
Domestic	21,423	17,853	39,276	47,028	- 16.5
International	35,623	51,643	87,266	75,595	15.4
Total - Freight + Express:	57,045	69,496	126,542	122,623	3.2
Mail Plus Freight + Express					
Domestic	22,596	20,186	42,782	49,561	- 13.7
International	36,815	51,962	88,777	76,596	15.9
Grand Total - Cargo	59,412	72,148	131,560	126,157	4.3

## Metropolitan Washington Airports Authority Washington Dulles International Airport Monthly Air Traffic Summary Report

July 2013 - June 2014

Description	Enplaned	Deplaned	Total	Year Ago	% Change
Aircraft Operations					
Commercial:					
Air Carrier:					
Domestic			71,118	74,922	- 5.1
International			35,889	34,777	3.2
Transborder			4	12	- 66.7
Total - Air Carrier			107,011	109,711	- 2.5
Regional:					
Domestic			140,510	143,176	- 1.9
International			433	0	100.0
Transborder			9,875	10,866	- 9.1
Total - Regional			150,818	154,042	- 2.1
Commercial:					
Domestic			211,628	218,098	- 3.0
International			46,201	45,655	1.2
Total - Commercial			257,829	263,753	- 2.2
Non-Commercial:					
General Aviation			40,186	41,188	- 2.4
Military			829	799	3.8
Total - Non-Commercial			41,015	41,987	- 2.3
Grand Total - Aircraft Operations			298,844	305,740	- 2.3
			200,044	000,140	2.0
Passengers					
Commercial:					
Air Carrier Domestic:					
Scheduled	4,308,562	4,365,124	8,673,686	9,078,908	- 4.5
Chartered	7,889	7,935	15,824	19,828	- 20.2
Total - Domestic Air Carrier	4,316,451	4,373,059	8,689,510	9,098,736	- 4.5
Air Carrier International:					
Scheduled	3,284,413	3,319,271	6,603,684	6,360,294	3.8
Chartered	4,992	4,962	9,954	12,996	- 23.4
Total - International Air Carrier	3,289,405	3,324,233	6,613,638	6,373,290	3.8
Air Carrier Transborder:					
Scheduled	0	0	0	0	0.0
Chartered	50	257	307	600	- 48.8
Total - Transborder Air Carrier	50	257	307	600	- 48.8
Total - Air Carrier	7,605,906	7,697,549	15,303,455	15,472,626	- 1.1
Regional:					
Domestic	2,889,473	2,852,745	5,742,218	5,954,683	- 3.6
International	13,130	9,469	22,599	0	100.0
Transborder	206,947	222,716	429,663	432,925	- 0.8
Total - Regional	3,109,550	3,084,930	6,194,480	6,387,608	- 3.0
Commercial:					
Domestic	7,205,924	7,225,804	14,431,728	15,053,419	- 4.1
International	3,509,532	3,556,675	7,066,207	6,806,815	3.8
Total - Commercial	10,715,456	10,782,479	21,497,935	21,860,234	- 1.7
Non-Commercial:					
General Aviation	74,756	73,706	148,462	147,181	0.9
Military	402	390	792	890	- 11.0
Total - Non-Commercial	75,158	74,096	149,254	148,071	0.8
Grand Total - Passengers	10,790,614	10,856,575	21,647,189	22,008,305	- 1.6

## Metropolitan Washington Airports Authority Washington Dulles International Airport Monthly Air Traffic Summary Report

July 2013 - June 2014

Description	Enplaned	Deplaned	Total	Year Ago	% Change
Cargo - Tonnes					
Mail:					
Domestic	2,353	4,551	6,905	4,721	46.3
International	5,932	4,293	10,226	2,714	276.7
Total - Mail:	8,285	8,845	17,130	7,435	130.4
Freight + Express:					
Domestic	43,345	36,489	79,835	99,185	- 19.5
International	62,197	99,601	161,798	151,796	6.6
Total - Freight + Express:	105,542	136,091	241,633	250,981	- 3.7
Mail Plus Freight + Express					
Domestic	45,698	41,041	86,739	103,906	- 16.5
International	68,129	103,895	172,024	154,511	11.3
Grand Total - Cargo	113,828	144,936	258,763	258,417	0.1